Twigworth - Phase 4







Twigworth Green

A taste of local life





Development features:

• Co-op Food store

- Play areas
- Twigworth Bakery shop and cafe
- Takeaway outlet •
- Public open space

- Proposed Primary School
- Proposed Sports pitches with pavilion



Welcome to Twigworth Green

This vibrant development on the outskirts of Gloucester combines modern living with community charm.

Twigworth Green offers a choice of 3 and 4 bedroom quality homes in a countryside setting. The Gloucestershire Way footpath runs nearby.

Twigworth Green is less than 3 miles to the city centre which boasts the magnificent, 11th Century Cathedral, two indoor shopping centres, a popular Farmers' Market; an array of independent and High Street retailers as well as pubs, cafes, restaurants, cinemas and sports and leisure facilities.

The development is just off the A38 that links the ancient riverside town of Tewkesbury, 8 miles away, to Gloucester. From the city there are trains direct to Bristol, Cardiff, Cheltenham and Worcester.

The city is also famous for the Beatrix Potter Tailor of Gloucester museum and shop and the 13th Century Blackfriars Priory - Britain's most complete example of a medieval, Dominican Priory.

Gloucester Docks has a pretty waterfront and converted Victorian warehouses, museums, bars, restaurants and cafes - and is a regular venue for festivals throughout the year. You will find Gloucester antiques centre on Westgate Street in the city centre.

The nearby Gloucester Quays outlet centre has great value designer brands, plus a multiplex cinema and restaurants. Sports-lovers are only two miles from Gloucester's Kingsholm Rugby Ground and the city centre GL1 Leisure Centre offers the full range of sports and fitness facilities.

The spa town of Cheltenham is only a 20 minute drive away with its beautiful Regency buildings, festivals of culture and famous racecourse. Stroll along the tree-lined Promenade and enjoy the cafe culture of the historic Montpellier and Suffolks districts with their exclusive boutiques and specialist independent shops.

The Cotswolds Area of Outstanding Natural Beauty with its National Trail, woodlands and nature reserves, is only a short drive, and the ancient Royal Forest of Dean is about a half hour's drive.

These homes include popular features such as open-plan living areas, stylish fitted kitchens, spacious main bedrooms with en suites and bi-fold doors to some homes.

So if you're looking for a quality new home in this sought after location your search ends here.

The perfect position

Education for everyone

There are proposals for Twigworth Green to have its own primary school on the development. The neighbouring village of Innsworth has Infants and Junior Schools, both rated 'Good' by Ofsted. There's also a brand new school in Longford - Longford Park Primary Academy with onsite nursery and pre-school is just five minutes drive away.

For senior pupils the city's Denmark Road High School has twice been recognised as the best secondary school in the county by the Real Schools Guide. Sir Thomas Rich's School is a grammar for boys, with Specialist College status and has a mixed sixth form. It's rated 'Outstanding' by Ofsted. The independent King's School also offers a high standard of private education for 3 – 18-year olds.



*For further details please see our sales consultant. Distances and timings are approximate and for reference only. Calculated using maps.google.co.uk







A community to be proud of



We know that the area surrounding your new home is just as important as the features within your new property. As well as bringing a range of new homes to the area, we also make a commitment, these commitments are chosen based on the needs of our new community and we work with the local council to deliver them. We are proud to have invested towards £6.9 million in local schemes to support the community surrounding your new home in Twigworth.

Our homes are **Greener by Design**! From solar panels, high class installation and EV charging points, our homes have everything you need to save on your energy bills.

Some of our **community contributions** include:

IMPROVED PUBLIC TRANSPORT FACILITIES	PUBLIC OPEN SPACES	NEW COMMUNITY FACILITIES	LIBRARY
	$\langle \varphi \rangle$		
PRIMARY AND SECONDARY EDUCATION	NURSERIES	SPORTS AND LEISURE FACILITIES	HIGHWAY AND ROAD IMPROVEMENT
	47	Ø	



Green initiatives found at Twigworth Green:



ELECTRIC VEHICLE CHARGING POINTS	TREES PLANTED
	<u>app</u>
A+ RATED DOUBLE- GLAZED WINDOWS	TIMBER FRAME CARBON REDUCTION

Personalise your new home with upgrades and extras from our **Select** range, where the choice is yours

Customise your kitchen with stylish worktops and the latest modern appliances and personalise your bathrooms with stunning ceramics.

Using the **Select** range there are various options allowing you to create your perfect property which is truly unique to you.

You can personalise every space in your home from kitchen cupboards and electrics to built in wardrobes and if you have a preference for flooring, you can select from our diverse range that includes luxurious carpets, stylish Karndean, ceramics and vinyl. Pick up a **Select** brochure from a sales consultant today to find an extensive list of items available, including:

- Quartz or Granite worktops
- A selection of kitchen packages including integrated appliances
- Flooring
- Built-in wardrobes
- Upgraded tiling and many more!

The choice is yours - with Select.

Purchase assistance schemes

Wherever you are in the home-buying market – a first-time buyer, looking to step up the property ladder or a downsizer – we have a variety of great purchase assistance schemes!

Smooth Move	Smooth owners t estate ag
Home Exchange	With Ho knowing meaning the estat
Shared Ownership	A schem of your o the rema
Armed Forces	Helping home wi governm
Deposit Unlock	With De or next t Bovis Ho value of



Key Worker

Helping essential key workers get on the housing ladder with assistance from Bovis Homes and access to purchase assistance schemes requiring as little as a 5% deposit.

oth Move is our scheme for all existing property ers to save time and money. We deal with the te agents to sell your home and even pay the te agents' fees!

Home Exchange you can have peace of mind wing that we are your guaranteed buyer, ning you'll have a chain-free move without estate agents' fees.

neme where you can purchase up to 75% share our chosen home and pay a monthly rent on remaining part.

ing members of the Armed Forces to own a e with assistance from Bovis Homes, the ernment and the Ministry of Defence.

Deposit Unlock, whether you are a first time ext time buyer, you could purchase a new s Home with just a 5% deposit up to the e of £750,000!

A home designed with you in mind

We are constantly reviewing our houses and ensuring they are everything that our customers want in a home. We are proud to have developed and launched a new range of homes.

These homes have been created to embrace modern design and styling, whilst retaining classic architectural traditions

An integral part of the design process for our new range of homes was to ensure they have a real wow factor and eye-catching kerb appeal. From designing external elevations to create attractive street scenes through to maximising the flow and size of the rooms, the homes include a variety of features to capture the attention.

The size, positioning and number of windows in our new housing collection have created bright and airy homes, this mixed in with the higher ceilings gives your property a spacious feel. The flow and layout of the new homes has been a key consideration to accommodate today's lifestyles, with a focus on future living.

With the kitchen at the heart of the home, impressive family spaces have been included within them to create sociable living areas, while attention on bedroom 1 and en suites has given the homes added desirability.

Many of the properties include popular bi-fold doors helping to bring the outside in and enhance the gardens as an extended living area.





Firm foundations means peace of mind for you

When buying a new home, you want to be sure you can trust your builder. Choosing a Bovis Home gives you the peace of mind that comes from choosing a company that has been building some of the **best homes in the UK for more than a hundred years.**

We pride ourselves on being one of the country's leading housebuilders and have established an enviable reputation for the quality of our build and design, specification and customer service.

Each Bovis Home is carefully planned both to meet your needs and to integrate into the existing location.

We will often use local materials and reflect regional features. Trees are retained wherever possible and new landscaping added, along with footpaths and cycleways in many cases to help create a wonderful place to live.



Twigworth Green Tewkesbury Road, Twigworth Gloucester GL2 9GT 01452 642082

From Gloucester

- Leave Gloucester on Black Dog Way
- At the roundabout continue onto the A38 Tewkesbury Road
- At the next roundabout take the second exit
- Continue on the A38 Tewkesbury Road for approximately one mile
- On entering Twigworth pass St Matthew's Church
- Twigworth Green will be found at the roundabout on your right.

Cover photograph of Twigworth. Not view from the development. The streetscene has been produced for illustrative purposes only. Please check the details of the homes you are interested in with our sales consultant.

Vistry Cotswolds region Cleeve Hall, Cheltenham Road, Bishops Cleeve, Cheltenham, Gloucestershire GL52 8GD. Telephone: 01242 388 502 Produced by the Vistry Group Design Studio. When you have finished with this leaflet please recycle it. WTWIG DS10162 / 11.24



Twigworth Green

Twigworth - Phase 4



Pre-sold homes

1 and 2 bedroom apartments

3 bedroom homes

4 bedroom homes

bcpbin collection pointbsbin storecscycle storeleaplocal equipped play area

v visitor space





The Cypress

3 bedroom home

- PV solar panels
- Electric vehicle charging point
- Waste water heat recovery system



The Cypress 3 bedroom home

Ground floor		metres	feet / inches
Kitchen / dining area	a 5.5	2 x 3.13	18' 2" x 10' 3"
Sitting room	4.4	0 x 3.40	14' 6" x 11' 2"
First floor			
Bedroom 1	4.09	9 x 3.28	13' 6" x 10' 9"
Bedroom 2	3.28	8 x 2.83	10' 9" x 9' 3"
Bedroom 3	3.5	2 x 2.16	11' 7" × 7' 1"
ovn	oven	ffzs	fridge freezer space
h	hob	cup'd	cupboard
ds dishwasher	space	< >	measuring points
ws washing machine	space		

The Cypress | X308 (IF) 02 Twigworth Green |

The floorplan has been produced for illustrative purposes only. Room sizes shown are between arrow points as indicated on plan. The dimensions have tolerances of + or -50mm and should not be used other than for general guidance. If specific dimensions are required, enquiries should be made to the sales consultant. The floor plans shown are not to scale. Measurements are based on the original drawings. Slight variations may occur during construction.

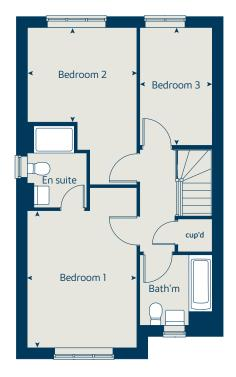
The illustrations shown are computer generated impressions of how the property may look and are indicative only. External details or finishes may vary on individual plots and homes may be built in either detached or attached styles depending on the development layout. Exact specifications, window styles and whether a property is left or right handed may differ from plot to plot. Please speak to our sales consultant for specific plot details.

Produced by the Vistry Group Design Studio.

When you have finished with this leaflet please recycle it. WTWIG DS10162 / 12.24

ne

First floor





Bovis Homes



The Juniper

4 bedroom home

- PV solar panels
- Electric vehicle charging point
- Waste water heat recovery system



The Juniper 4 bedroom home

Ground floor	metres	feet / inches
Kitchen / dining / family are	a 7.21 x 3.52	23' 8" x 11' 7"
Sitting room	4.55 x 3.05	14' 11" x 10' 0"
Study	2.34 x 1.85	7' 8" x 6' 1"
First floor		
Bedroom 1	3.57 x 2.85	11' 7" x 9' 4"
Bedroom 2	3.65 x 2.84	12' 0" x 9' 4"
Bedroom 3	3.52 x 2.38	11' 7" x 7' 10"
Bedroom 4	3.61 x 2.38	11' 10" x 7' 10"
ovn oven	ffzr	fridge freezer
h hob	ldr	larder
ds dishwasher space	cup'd	cupboard
ws washing machine space	< >	measuring points

The Juniper | X412 02 Twigworth Green |

The floorplan has been produced for illustrative purposes only. Room sizes shown are between arrow points as indicated on plan. The dimensions have tolerances of + or -50mm and should not be used other than for general guidance. If specific dimensions are required, enquiries should be made to the sales consultant. The floor plans shown are not to scale. Measurements are based on the original drawings. Slight variations may occur during construction.

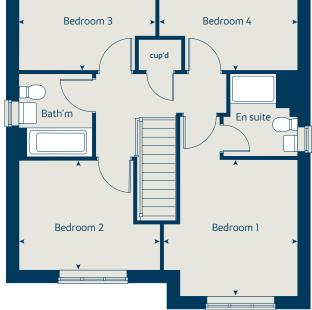
The illustrations shown are computer generated impressions of how the property may look and are indicative only. External details or finishes may vary on individual plots and homes may be built in either detached or attached styles depending on the development layout. Exact specifications, window styles and whether a property is left or right handed may differ from plot to plot. Please speak to our sales consultant for specific plot details.

* Window applies to selected plots only. Please see sales consultant for further details.

Produced by the Vistry Group Design Studio. When you have finished with this leaflet please recycle it. WTWIG DS10162 / 12.24

Bovis Homes

First floor



Ground floor





The Chestnut

4 bedroom home

- PV solar panels
- Electric vehicle charging point
- Waste water heat recovery system



The Chestnut 4 bedroom home

Ground floor	metres	feet / inches	
Kitchen	4.05 x 3.05	13' 3" x 10' 0"	
Dining / family area	4.60 x 2.83	15' 1" x 9' 3"	
Sitting room	4.98 x 3.41	16' 4" x 11' 2"	
Study	3.41 x 1.81	11' 2" x 5' 11"	
First floor			
Bedroom 1	4.47 x 3.24	14' 8" x 10' 8"	
Bedroom 2	3.44 x 3.37	11' 3" x 11' 1"	
Bedroom 3	3.42 x 2.31	11' 3" x 7' 7"	
Bedroom 4	3.21 x 2.35	10' 6" x 7' 9"	
ovn over	n ffzr	fridge freezer	
h hot	o Idr	larder	
ds dishwasher space	e cup'd	cupboard	
ws washing machine space	• • •	measuring points	

The Chestnut | X413 02 Twigworth Green |

The floorplan has been produced for illustrative purposes only. Room sizes shown are between arrow points as indicated on plan. The dimensions have tolerances of + or -50mm and should not be used other than for general guidance. If specific dimensions are required, enquiries should be made to the sales consultant. The floor plans shown are not to scale. Measurements are based on the original drawings. Slight variations may occur during construction.

The illustrations shown are computer generated impressions of how the property may look and are indicative only. External details or finishes may vary on individual plots and homes may be built in either detached or attached styles depending on the development layout. Exact specifications, window styles and whether a property is left or right handed may differ from plot to plot. Please speak to our sales consultant for specific plot details.

- Window applies to selected plots only. Please see sales consultant for further details.
- ① Alternative side and rear elevations apply to selected plots only. Please see sales consultant for further details.

Bovis Homes

Produced by the Vistry Group Design Studio.

When you have finished with this leaflet please recycle it. WTWIG DS10162 / 12.24

Ground floor

First floor







The Chestnut II

4 bedroom home

- PV solar panels
- Electric vehicle charging point
- Waste water heat recovery system



The Chestnut II 4 bedroom home

Ground floor	metres	feet / inches
Kitchen	4.05 x 3.05	13' 3" x 10' 0"
Dining / family area	4.60 x 2.83	15' 1" x 9' 3"
Sitting room	4.98 x 3.41	16' 4" x 11' 2"
Study	3.41 x 1.81	11' 2" x 5' 11"
First floor		
Bedroom 1	4.47 x 3.24	14' 8" x 10' 8"
Bedroom 2	3.44 x 3.37	11' 3" x 11' 1" 11' 3" x 7' 7"
Bedroom 3	3.42 x 2.31	
Bedroom 4	3.21 x 2.35	10' 6" x 7' 9"
ovn over	n ffzr	fridge freezer
h hol	b ldr	larder
ds dishwasher space	e cup'd	cupboard
ws washing machine space	e < >	measuring points

The Chestnut II | X413 02 Twigworth Green |

The floorplan has been produced for illustrative purposes only. Room sizes shown are between arrow points as indicated on plan. The dimensions have tolerances of + or -50mm and should not be used other than for general guidance. If specific dimensions are required, enquires should be made to the sales consultant. The floor plans shown are not to scale. Measurements are based on the original drawings. Slight variations may occur during construction.

The illustrations shown are computer generated impressions of how the property may look and are indicative only. External details or finishes may vary on individual plots and homes may be built in either detached or attached styles depending on the development layout. Exact specifications, window styles and whether a property is left or right handed may differ from plot to plot. Please speak to our sales consultant for specific plot details.

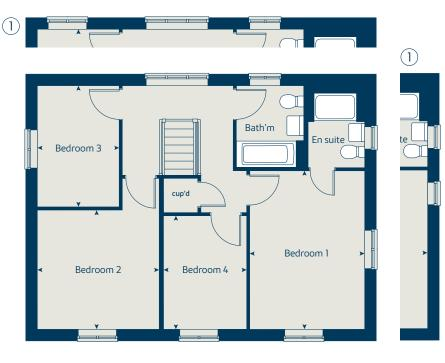
- * Window applies to selected plots only. Please see sales consultant for further details.
- Alternative side and rear elevations apply to selected plots only. Please see sales consultant for further details.

Bovis Homes

Produced by the Vistry Group Design Studio.

When you have finished with this leaflet please recycle it. WTWIG DS10162 / 12.24 $\,$

First floor









The Aspen

4 bedroom home

- PV solar panels
- Electric vehicle charging point
- Waste water heat recovery system



The Aspen

4 bedroom home

Ground floor		metres	feet / inches
Kitchen / dining area	7.77	7 x 3.37	25' 6" x 11' 1"
Sitting room	5.04	+ x 3.39	16' 6" x 11' 1"
Study	2.02	2 x 2.01	6' 8" x 6' 7"
First floor			
Bedroom 1	4.52	2 x 3.87	14' 10" x 12' 6'
Bedroom 2	3.63 x 3.11 4.07 x 2.42		12' 8" x 10' 2" 13' 4" x 7' 11"
Bedroom 3			
Bedroom 4	3.6	l x 2.45	11' 10" x 8' 1"
ovn o	ven	ffzr	fridge freezer
h	hob	ldr	larder
ds dishwasher sp	ace	cup'd	cupboard
ws washing machine sp	ace	< >	measuring points

The Aspen | X414 (F) Twigworth Green |

The floorplan has been produced for illustrative purposes only. Room sizes shown are between arrow points as indicated on plan. The dimensions have tolerances of + or -50mm and should not be used other than for general guidance. If specific dimensions are required, enquires should be made to the sales consultant. The floor plans shown are not to scale. Measurements are based on the original drawings. Slight variations may occur during construction.

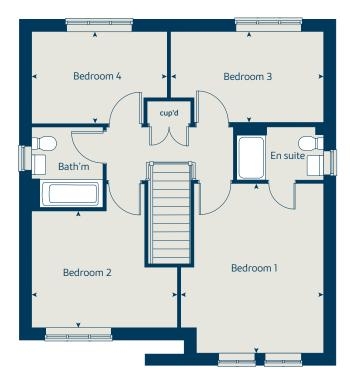
The illustrations shown are computer generated impressions of how the property may look and are indicative only. External details or finishes may vary on individual plots and homes may be built in either detached or attached styles depending on the development layout. Exact specifications, window styles and whether a property is left or right handed may differ from plot to plot. Please speak to our sales consultant for specific plot details.

Produced by the Vistry Group Design Studio.

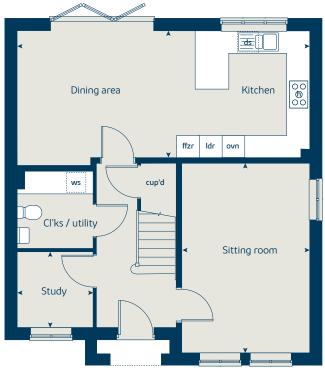
When you have finished with this leaflet please recycle it. WTWIG DS10162 / 12.24

Bovis Homes

First floor



Ground floor





The Aspen II

4 bedroom home

- PV solar panels
- Electric vehicle charging point
- Waste water heat recovery system



The Aspen II 4 bedroom home

Ground floor		metres	feet / inches
Kitchen / dining area	7.77	7 x 3.37	25' 6" x 11' 1"
Sitting room	5.04	+ x 3.39	16' 6" x 11' 1"
Study	2.02	2 x 2.01	6' 8" x 6' 7"
First floor			
Bedroom 1	4.52 x 3.87 3.63 x 3.11 4.07 x 2.42		14' 10" x 12' 6" 12' 8" x 10' 2" 13' 4" x 7' 11"
Bedroom 2			
Bedroom 3			
Bedroom 4	3.6	l x 2.45	11' 10" x 8' 1"
ovn o	ven	ffzr	fridge freezer
h	hob	ldr	larder
ds dishwasher sp	ace	cup'd	cupboard
ws washing machine sp	ace	< >	measuring points

The Aspen | X414 (F) Twigworth Green | The floorplan has been produced for illustrative purposes only.

The floorplan has been produced for illustrative purposes only. Room sizes shown are between arrow points as indicated on plan. The dimensions have tolerances of • or -50mm and should not be used other than for general guidance. If specific dimensions are required, enquiries should be made to the sales consultant. The floor plans shown are not to scale. Measurements are based on the original drawings. Slight variations may occur during construction.

The illustrations shown are computer generated impressions of how the property may look and are indicative only. External details or finishes may vary on individual plots and homes may be built in either detached or attached styles depending on the development layout. Exact specifications, window styles and whether a property is left or right handed may differ from plot to plot. Please speak to our sales consultant for specific plot details.

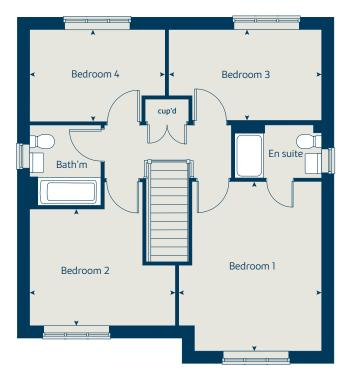
Bovis Homes

Produced by the Vistry Group Design Studio.

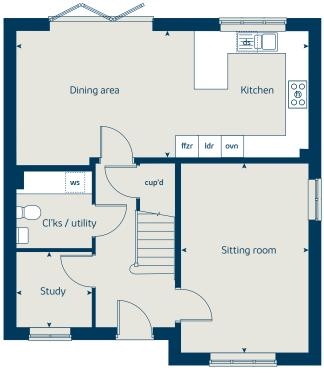
When you have finished with this leaflet please recycle it. WTWIG DS10162 / 12.24 $\,$

nor metres feet / incl

First floor



Ground floor





The Orchard

4 bedroom home

- PV solar panels
- Electric vehicle charging point
- Waste water heat recovery system



The Orchard 4 bedroom home

Ground floor	metres	feet / inches 26' 3" x 11' 8"	
Kitchen / family / dining	8.00 x 3.55		
Sitting room	4.32 x 4.29	14' 2" x 14' 1"	
Study	2.68 x 1.84	8' 9" x 6' 1"	
First floor			
Bedroom 1	4.29 x 3.05	14' 1" x 10' 0'	
Bedroom 2	4.71 x 2.93	15' 5" x 9' 7" 11' 11" x 8' 9"	
Bedroom 3	3.63 x 2.68		
Bedroom 4	3.58 x 3.20	11' 9" x 10' 6'	
ovn over	n ds	dishwasher space	
h hot	o Idr	larder	
ws washing machine space	e cup'd	cupboard	
ffzr fridge freezer	< >	measuring points	

The Orchard | W4025 Twigworth Green |

The floorplan has been produced for illustrative purposes only. Room sizes shown are between arrow points as indicated on plan. The dimensions have tolerances of * or -50mm and should not be used other than for general guidance. If specific dimensions are required, enquiries should be made to the sales consultant. The floor plans shown are not to scale. Measurements are based on the original drawings. Slight variations may occur during construction.

The illustrations shown are computer generated impressions of how the property may look and are indicative only. External details or finishes may vary on individual plots and homes may be built in either detached or attached styles depending on the development layout. Exact specifications, window styles and whether a property is left or right handed may differ from plot to plot. Please speak to our sales consultant for specific plot details.

Bovis Homes

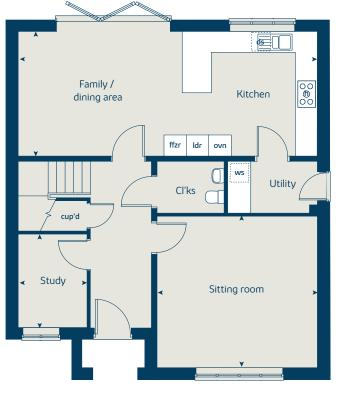
Produced by the Vistry Group Design Studio.

When you have finished with this leaflet please recycle it. WTWIG DS10162 / 12.24



Ground floor

First floor





The Orchard II

4 bedroom home

- PV solar panels
- Electric vehicle charging point
- Waste water heat recovery system



The Orchard II 4 bedroom home

Ground floor	metres	feet / inches	
Kitchen / family / dining	8.00 x 3.55	26' 3" x 11' 8"	
Sitting room	4.32 x 4.29	14' 2" x 14' 1"	
Study	2.68 x 1.84	8' 9" x 6' 1'	
First floor			
Bedroom 1	4.29 x 3.05	14' 1" x 10' 0'	
Bedroom 2	4.71 x 2.93	15' 5" x 9' 7" 11' 11" x 8' 9"	
Bedroom 3	3.63 x 2.68		
Bedroom 4	3.58 x 3.20	11' 9" x 10' 6'	
ovn over	ı ds	dishwasher space	
h hob	ldr	larder	
ws washing machine space	cup'd	cupboard	
ffzr fridge freezer	< >	measuring points	

The Orchard II | W4025 Twigworth Green |

The floorplan has been produced for illustrative purposes only. Room sizes shown are between arrow points as indicated on plan. The dimensions have tolerances of * or -50mm and should not be used other than for general guidance. If specific dimensions are required, enquiries should be made to the sales consultant. The floor plans shown are not to scale. Measurements are based on the original drawings. Slight variations may occur during construction.

The illustrations shown are computer generated impressions of how the property may look and are indicative only. External details or finishes may vary on individual plots and homes may be built in either detached or attached styles depending on the development layout. Exact specifications, window styles and whether a property is left or right handed may differ from plot to plot. Please speak to our sales consultant for specific plot details.

Produced by the Vistry Group Design Studio.

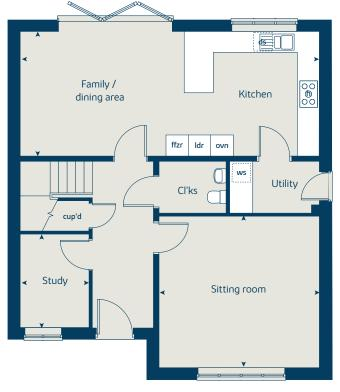
When you have finished with this leaflet please recycle it. WTWIG DS10162 / 12.24

•



Ground floor

First floor



Bovis Homes



The Maple

4 bedroom home

- PV solar panels
- Electric vehicle charging point
- Waste water heat recovery system



The Maple

4 bedroom home

Ground floor		metres	feet / inches
Kitchen	3.8	1 x 3.50	12' 6" x 11' 6"
Family / dining area	7.28	3 x 3.02	23' 11" x 9' 11"
Sitting room	4.50) x 3.50	14' 9" x 11' 6"
Study	2.50) x 2.29	8' 3" x 7' 6"
First floor			
Bedroom 1	3.60) x 3.50	11' 10" x 11' 6"
Bedroom 2	3.65	5 x 3.52	11' 11" × 11' 7"
Bedroom 3	4.17 x 2.90		13' 8" x 9' 6"
Bedroom 4	2.95	5 x 2.90	9' 8" x 9' 6"
ovn	oven	ffzr	fridge freezer
h	hob	cyl	hot water cylinder
ds dishwasher	space	cup'd	cupboard
ws washing machine	space	< >	measuring points

The Maple | W4025 Twigworth |

The floorplan has been produced for illustrative purposes only. Room sizes shown are between arrow points as indicated on plan. The dimensions have tolerances of + or -50mm and should not be used other than for general guidance. If specific dimensions are required, enquiries should be made to the sales consultant. The floor plans shown are not to scale. Measurements are based on the original drawings. Slight variations may occur during construction.

The illustrations shown are computer generated impressions of how the property may look and are indicative only. External details or finishes may vary on individual plots and homes may be built in either detached or attached styles depending on the development layout. Exact specifications, window styles and whether a property is left or right handed may differ from plot to plot. Please speak to our sales consultant for specific plot details.

* Windows apply to selected plots only. Please see sales consultant for further details.

Produced by the Vistry Group Design Studio. When you have finished with this leaflet please recycle it. WTWIG DS10162 / 12.24

Bovis Homes







Twigworth Green

Twigworth - Phase 4

Specification





Doors a

Double glazed PV

Powder coated aluminium double glaz

Internal cottage style pre-primed doors with brass sat

Paving outside French / bi-fold door and path to garage personnel door (w

White painted walls and smooth

Combined usb / double sockets in kitche

Multi-media poir

TV point to bedroom 1 and family room (w

Master telephone socket (plus to stud

Gas central heating with wall mount programme selector and roc

Gas central heating with wall mounted boiler and separate ho programme selector and roc

> Thermostatic valves to all radiators (with the exe with separate the

Fit

External light fitted to front porch and wiring for external li

Mains wired smoke detectors with

Battery powered Carbon Monoxide detector (wall mounted) to be provid

Power and lighting to 'on plot' garage (w

Enclosed fenced rear garden, and garden gate (w

Landscape

Electrica

NHBC

First two years' customer service support fro

Twigworth Green Twigworth - Phase 4

Use this guide to see what features are included in your new home. Your sales consultant will be happy to discuss the **Select** range of extras available.

4 bedroom	The Orchard	The Orchard II	The Aspen	The Aspen II	The Juniper	The Chestnut	The Chestnut II	The Maple
	•	•	•	•	•	•	•	•
	•	•	•	•	•	•	•	•
								•
	•	•	•	•	•	•	•	•
	•	•	•	•	•	•	•	•
	•	•	•	•	•	•	•	•
	•	•			•	•	•	•
	•	•			•	•	•	•
					•	•	•	
	•	•						

: Cypress

droom

-	•	•	•	•	•	•	•	•
•	•	•	•	•	•	•	•	•
•	•	•	•	•	•	•	•	•
•	•	•	•	•	•	•	•	•
•	•	•	•	•	•	•	•	•
								•
•	•	•	•	•	•	•	•	•
	•	•	•	•	•	•	•	•
•		•	•	•	•		•	•

The	3 be	
		Kitchen
•		Choice of Standard fitted kitchen (doors and worktops)
•		Stainless steel sink and drainer (single and a half bowl) with chrome mixer tap
•		Stainless steel sink and drainer (single bowl) with chrome mixer tap in utility
•		Indesit hob (60cm) with built-in single underoven, with stainless steel splashback and curved glass chimney hood
		Hotpoint hob (75 cm) with built-in double high level oven, with glass splashback and curved glass chimney hood
•		Pendant light fitting
•		Pre-wired for under-unit lighting option
•		Fridge / freezer space
		Integrated (Indesit) 50 / 50 fridge freezer
•		Space for integrated dishwasher with plumbing and electrics
		Space for washing machine with plumbing and electrics in kitchen
•		Space for washing machine with plumbing and electrics in utility
		Bathrooms and en suite(s)
•		Contemporary white Concept Air sanitaryware
•		Close coupled WC to cloakroom
•		Handheld hair wash attachment
•		Low profile shower tray with glass enclosure to bedroom 1 en suite
•		Choice of standard Porcelanosa wall tiling (splashback, 450mm over bath, and full-height to shower cubicle)*
		Second shower en suite to selected bedrooms
•		Chrome bezel LED bulkhead to bathroom and en suite(s)

Chrome towel warmer in bathroom and en suite(s)

Waste water heat recovery system

Fitted as standard - included in the property
Subject to stage of construction

	3 bedroom	The Cypress	4 bedroom	The Orchard	The Orchard II	The Aspen	The Aspen II	The Juniper	The Chestnut	The Chestnut II	The Maple
nd Windows											
/Cu French doors		•							•	•	
zed bi-fold doors				•					•		•
atin finish handles		•		•	•	•	•	•	•	•	•
where applicable)		•		•							•
General											
oth white ceilings		•		•					•	•	
en and bedroom 1		•		•					•		
nt in sitting room		•		•					•		•
where applicable)		•		•					•		•
dy where shown)		•		•					•		•
ted combi-boiler, om thermostat(s)		•		•	•	•	•	•	•	•	
ot water cylinder, om thermostat(s)											•
cception of rooms ermostat control)		•		•	•	•	•	•	•	•	•
itted external tap		•		•	•	•	•	•	•	•	•
light to rear door		•		•	•	•	•	•	•	•	•
h battery back-up		•		•	•	•	•	•	•	•	•
ded for each floor		•		•	•	•	•	•	•	•	•
where applicable)		-		•	•	•	•	•	•	•	-
where applicable)		•		•	•	•	•	•	•	•	•
ped front gardens		•		•	•	•	•	•	•	•	•
PV solar panels		•		•	•	•	•	•	•	•	-
al vehicle charger		•		•	•	•	•	•	•	•	-
Buildmark cover		•		•	•	•	•	•	•	•	•
rom Bovis Homes		•		•	•	•			•	•	•

=

So much choice...

Part of the excitement of buying a new home is the thrill of being the first person to live in the property and having a brand new contemporary kitchen and modern bathroom. Our premium brand partners ensure that all of our fixtures and fittings comply with the latest Government building regulations and only branded appliances are installed in your new home.

Once you know what specification comes included, you'll have a choice from our specially selected tiles for your kitchen and bathrooms, as well as kitchen worktops and cupboard doors. You can then use the Bovis Homes **Select** brochure to add the finishing touches to your home to make it extra special for you!

From personalising your bathrooms with stunning ceramics, or adding smooth sliding wardrobes to your master bedroom, there are a wide range of additional options and upgrades available.

The availability of items is subject to the stage of build, and can vary by development and house type. Our sales consultants will be happy to provide guidance.







The specification shown is correct at the time of production. Bovis Homes is continually reviewing and updating the specification on all house / apartment types and therefore reserves the right to change specification details. Photographs depict typical Bovis Homes interiors and may include optional upgrades. For full details regarding the current specification and finishes, please speak to our sales consultant.

Produced by the Vistry Group Design Studio.

When you have finished with this leaflet please recycle it. WTWIG DS10162 / 11 24

