Coppice Green at Pickford Gate Coventry







Coppice Green

Pickford Gate

A taste of local life

bovishomes.co.uk







Welcome to Coppice Green

This exciting new development is in the leafy outskirts of the vibrant cathedral city of Coventry with its centuries-old history, impressive innovation and excellent transport links to London and Birmingham.

Coppice Green is part of the Pickford Gate scheme which will see a new primary school, community centres, open spaces, play facilities and dedicated busways created. In nearby Allesley you'll find convenience stores, supermarkets and Allesley Park with its pitch and putt.

The development is less than 5 miles from the city centre which has an array of shops, museums, art galleries, theatres, cafes, pubs, restaurants and nightlife. Experience the award-winning water park, take to the ice, stroll along the Coventry Canal, explore the historic Guildhall or famous Transport Museum. For sports-lovers the Skydome leisure centre and Coventry Building Society Arena are two leading venues.

Coppice Green is only 1.5 miles from the A45 which links to the M45 and Junction 17 of the M1 to the south and to Junction

6 of the M42 to the north. The city's four railway stations link to London Euston, Birmingham New Street and International, Manchester and Glasgow and national express coaches run from the city centre. For flights, Birmingham Airport is only 7 miles away.

Our range of 2, 3 and 4-bedroom homes embrace contemporary design, while retaining classic architecture and traditional build quality. They include popular features such as open-plan living areas, stylish fitted kitchens, skylights to selected homes, and spacious master bedrooms with en suites.

So, if you're looking for quality new home close to a vibrant West Midlands city with excellent transport links, your search ends here!

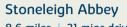
The perfect position

Education for everyone

There will be a new primary school serving Pickford Gate and close by there's also the Eastern Green Playgroup, St Andrew's Church of England Infants School and the Eastern Green Junior School, all within half a mile of Coppice Green.

For senior students, less than 2 miles away is the West Coventry Academy, a comprehensive school for 11 to 18-year-olds. Finham Park 2 and the Westwood Academy are also secondary schools within a 10-minute drive.

For further and higher education Coventry College has a wide range of courses and programmes and within 6 miles of Coppice Green you'll find Coventry University and Warwick University.













Woodlands Sport Complex

0.9 miles | 20 mins walk





Belgrade Theatre 4.5 miles | 14 mins drive



Coppice

Green

Cannon Park Shopping Centre 3.9 miles | 11 mins drive





The Hill Railway Station





Herbert Art Gallery and Museum

5.3 miles | 15 mins drive



Coventry Building Society Arena


7.5 miles | 21 mins drive





Distances and timings are approximate and for reference only. Calculated using maps.google.co.uk





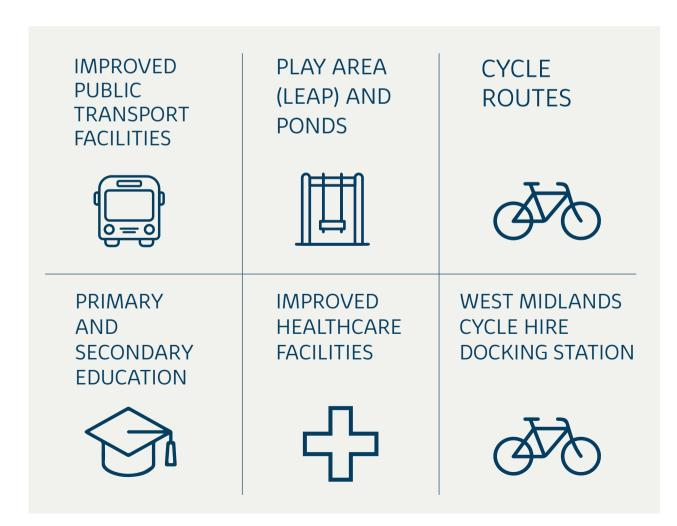
A community to be proud of



We know that the area surrounding your new home is just as important as the features within your new property. As well as bringing a range of new homes to the area, we also make a commitment, these commitments are chosen based on the needs of our new community and we work with the local council to deliver them. We are proud to have invested towards £3.8 million in local schemes to support the community surrounding your new home in Coppice Green.

Our homes are **Greener by Design**! From solar panels, high class installation and EV charging points, our homes have everything you need to save on your energy bills.

Some of our **community contributions** include:









Green initiatives found at Coppice Green:

WASTE WATER HEAT RECOVERY SYSTEMS	VEHICLE CHARGING POINTS TO ALL HOMES	PHOTOVOLTAIC SOLAR PANELS
6	6	
SUSTAINABLE DRAINAGE SYSTEMS	A+ RATED DOUBLE- GLAZED WINDOWS	100% TIMBER FRAME CARBON REDUCTION

Personalise your new home with upgrades and extras from our **Select** range, where the choice is yours

Customise your kitchen with stylish worktops and the latest modern appliances and personalise your bathrooms with stunning ceramics.

Using the **Select** range there are various options allowing you to create your perfect property which is truly unique to you.

You can personalise every space in your home from kitchen cupboards and electrics to built in wardrobes and if you have a preference for flooring, you can select from our diverse range that includes luxurious carpets, stylish Karndean, ceramics and vinyl.

Pick up a **Select** brochure from a sales consultant today to find an extensive list of items available, including:

- Quartz worktops
- A selection of kitchen packages including integrated appliances
- Flooring
- Built-in wardrobes
- Upgraded tiling and many more!

The choice is yours - with Select.





Purchase assistance schemes

Wherever you are in the home-buying market - a first-time buyer, looking to step up the property ladder or a downsizer - we have a variety of great purchase assistance schemes!

Smooth Move

Smooth Move is our scheme for all existing property owners to save time and money. We deal with the estate agents to sell your home and even pay the estate agents' fees!

Home Exchange

With Home Exchange you can have peace of mind knowing that we are your guaranteed buyer, meaning you'll have a chain-free move without the estate agents' fees.

A home designed with you in mind

We are constantly reviewing our houses and ensuring they are everything that our customers want in a home. We are proud to have developed and launched a new range of homes.

These homes have been created to embrace modern design and styling, whilst retaining classic architectural traditions

An integral part of the design process for our new range of homes was to ensure they have a real wow factor and eye-catching kerb appeal. From designing external elevations to create attractive street scenes through to maximising the flow and size of the rooms, the homes include a variety of features to capture the attention.

The size, positioning and number of windows in our new housing collection have created bright and airy homes, this mixed in with the higher ceilings gives your property a spacious feel.

The flow and layout of the new homes has been a key consideration to accommodate today's lifestyles, with a focus on future living.

With the kitchen at the heart of the home, impressive family spaces have been included within them to create sociable living areas, while attention on bedroom 1 and en suites has given the homes added desirability.

Many of the properties include popular bi-fold doors helping to bring the outside in and enhance the gardens as an extended living area.





Firm foundations means peace of mind for you

When buying a new home, you want to be sure you can trust your builder. Choosing a Bovis Home gives you the peace of mind that comes from choosing a company that has been building some of the **best homes in the UK for more than a hundred years**.

We pride ourselves on being one of the country's leading housebuilders and have established an enviable reputation for the quality of our build and design, specification and customer service.

Each Bovis Home is carefully planned both to meet your needs and to integrate into the existing location.

We will often use local materials and reflect regional features. Trees are retained wherever possible and new landscaping added, along with footpaths and cycleways in many cases to help create a wonderful place to live.



Coppice Green Pickford Gate CV5 9AQ 02477 287690

Cover photograph of Coventry. Not view from the development. The streetscene has been produced for illustrative purposes only. Please check the details of the homes you are interested in with our sales consultant.

Vistry South West Midlands region

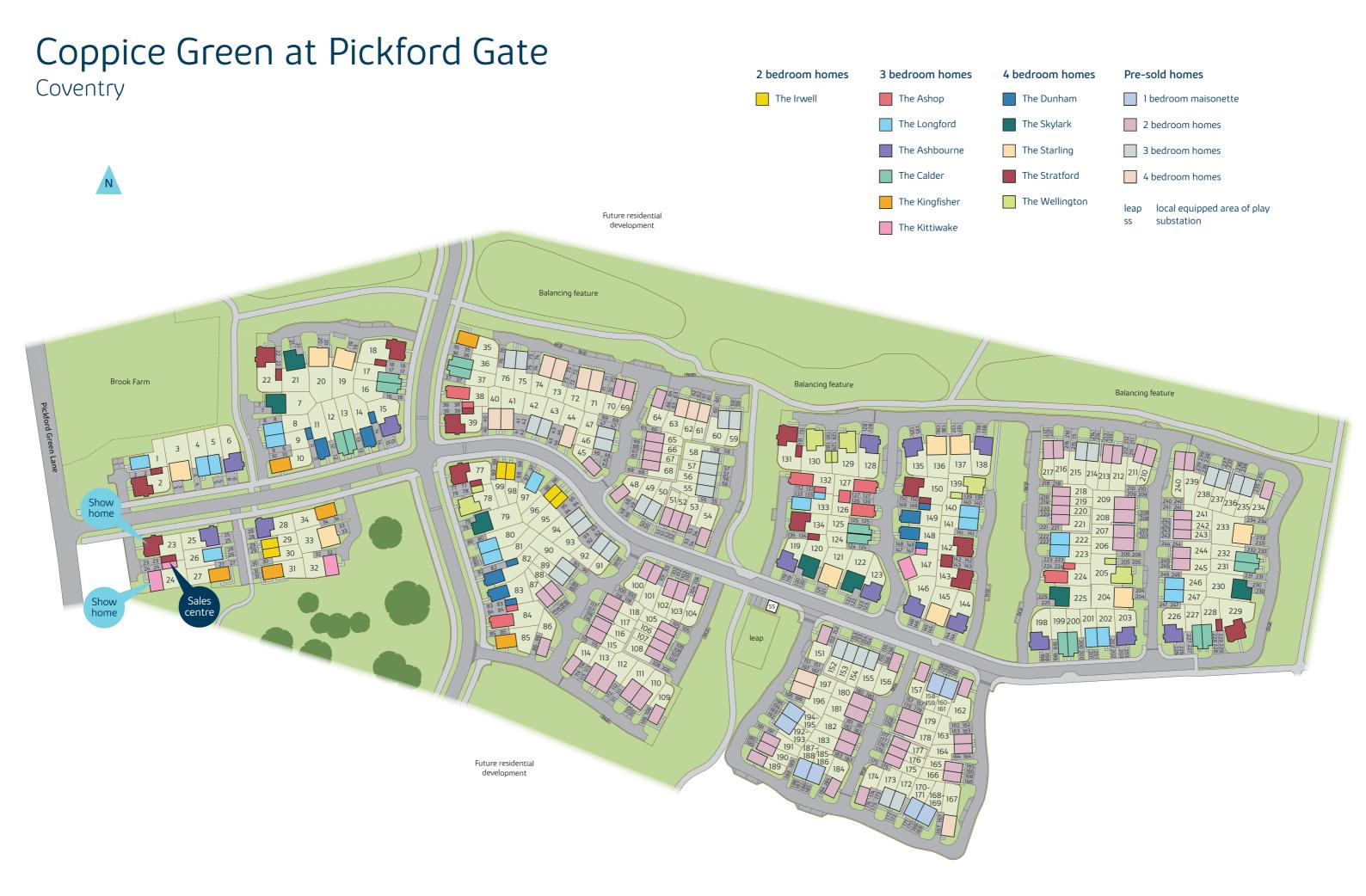
2 Bromwich Court, Gorsey Lane, Coleshill, West Midlands B46 1JU. Telephone: 01675 469 290

Produced by the Vistry Group Design Studio.

When you have finished with this leaflet please recycle it.

630-CZ502 DS09059 / 11.24







The Irwell



The Irwell

2 bedroom home

Ground floor Kitchen Dining / sitting room	metres 3.80 x 3.20 4.00 x 3.60		feet / inches 12' 5" x 10' 5" 13' 1" x 11' 9"
First floor Bedroom 1	4.00	x 2.50	13' 1" x 8' 2"
Bedroom 2	4.00 x 2.70		13' 1" x 8' 10"
h ws washing machine sp		fzs ds cup'd	under-counter freezer space dishwasher space cupboard
fs under-cour fridge sp		< ≻	measuring points

The Irwell | 630-CZ502 |

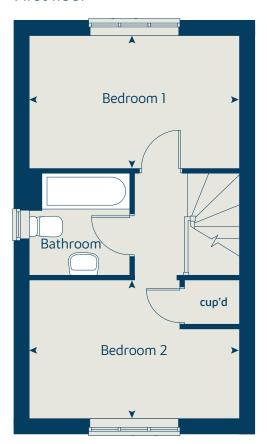
The floorplan has been produced for illustrative purposes only. Room sizes shown are between arrow points as indicated on plan. The dimensions have tolerances of + or -50mm and should not be used other than for general guidance. If specific dimensions are required, enquiries should be made to the sales consultant. The floor plans shown are not to scale. Measurements are based on the original drawings. Slight variations may occur during construction.

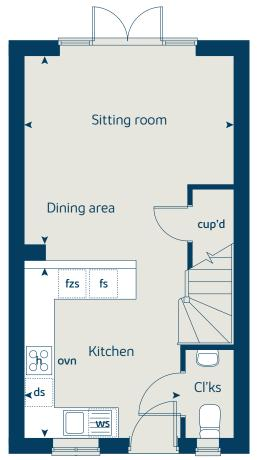
The illustrations shown are computer generated impressions of how the property may look and are indicative only. External details or finishes may vary on individual plots and homes may be built in either detached or attached styles depending on the development layout. Exact specifications, window styles and whether a property is left or right handed may differ from plot to plot. Please speak to our sales consultant for specific plot details.

Produced by the Vistry Group Design Studio. When you have finished with this leaflet please recycle it. 630-CZ502 DS09059 / 11.24



First floor







The Ashop



The Ashop 3 bedroom home

Grou	and floor	metres	s feet / inches
Kitch	nen / dining / family area	6.40 x 5.2	0 20' 11" x 17' 0"
Sittin	ng room	5.10 x 3.0	0 16' 8" x 9' 10"
First	floor		
Bedr	oom 1	3.60 x 3.0	0 11' 9" x 9' 10"
Bedr	oom 2	3.10 x 2.6	0 10' 2" x 8' 6"
Bedr	oom 3	2.50 x 2.1	0 8' 2" x 6' 10"
ovn	oven	ffzs	fridge freezer space
h	hob	ts	tumble dryer space
ds	dishwasher space	cup'd	cupboard
ws	washing machine space	< ≻	measuring points

The Ashop | 630-CZ502 |

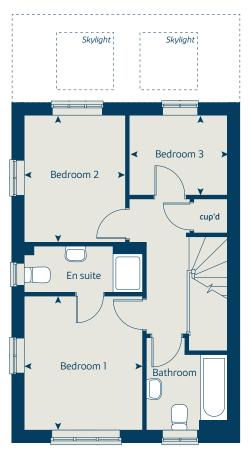
The floorplan has been produced for illustrative purposes only. Room sizes shown are between arrow points as indicated on plan. The dimensions have tolerances of + or -50mm and should not be used other than for general guidance. If specific dimensions are required, enquiries should be made to the sales consultant. The floor plans shown are not to scale. Measurements are based on the original drawings. Slight variations may occur during construction.

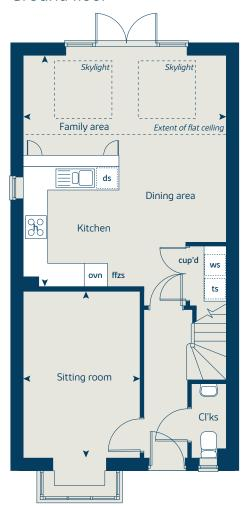
The illustrations shown are computer generated impressions of how the property may look and are indicative only. External details or finishes may vary on individual plots and homes may be built in either detached or attached styles depending on the development layout. Exact specifications, window styles and whether a property is left or right handed may differ from plot to plot. Please speak to our sales consultant for specific plot details.

Produced by the Vistry Group Design Studio. When you have finished with this leaflet please recycle it. 630-CZ502 DS09059 / 11.24



First floor







The Longford



The Longford

3 bedroom home

Ground floor Kitchen / dining area	metres a 5.30 x 4.90		feet / inches 17' 4" x 16' 0"
Sitting room	4.40 x 3.00		14' 5" x 9' 10"
First floor			
Bedroom 1	3.40 x 2.70		11' 1" x 8' 10"
Bedroom 2	3.00 x 2.70		9' 10" x 8' 10"
Bedroom 3	2.50	x 1.90	8' 2" x 6' 2"
ovn o	ven	ffzs	fridge freezer space
h	hob	ts	tumble dryer space
ds dishwasher sp	ace	cup'd	cupboard
ws washing machine sp	ace	< ≻	measuring points

The Longford | 630-CZ502 |

The floorplan has been produced for illustrative purposes only. Room sizes shown are between arrow points as indicated on plan. The dimensions have tolerances of + or -50mm and should not be used other than for general guidance. If specific dimensions are required, enquiries should be made to the sales consultant. The floor plans shown are not to scale. Measurements are based on the original drawings. Slight variations may occur during construction.

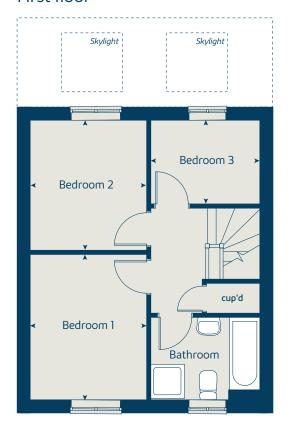
The illustrations shown are computer generated impressions of how the property may look and are indicative only. External details or finishes may vary on individual plots and homes may be built in either detached or attached styles depending on the development layout. Exact specifications, window styles and whether a property is left or right handed may differ from plot to plot. Please speak to our sales consultant for specific plot details.

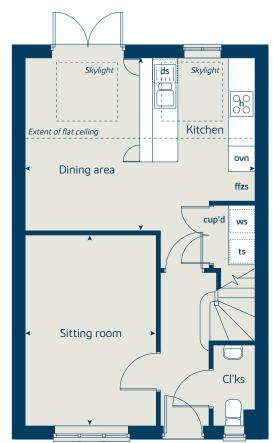
Produced by the Vistry Group Design Studio.

When you have finished with this leaflet please recycle it.
630-C7502 DS09059 / 11 24



First floor







The Ashbourne



The Ashbourne

3 bedroom home

Ground floor Kitchen / dining area Sitting room	5.20	x 4.30 x 3.10	feet / inches 17' 0" x 14' 1" 17' 4" x 10' 2"
First floor Bedroom 1	4.70>	⟨2.80	15' 5" x 9' 2"
Bedroom 2 Bedroom 3		× 3.00 × 2.50	10' 2" x 9' 10" 9' 10" x 8' 2"
ovn c	oven	ffzs	fridge freezer space
h ds dishwasher sp	hob pace	ts cup'd	tumble dryer space cupboard
ws washing machine sp	oace	≺ ≻	measuring points

The Ashbourne | 630-CZ502 |

The floorplan has been produced for illustrative purposes only. Room sizes shown are between arrow points as indicated on plan. The dimensions have tolerances of + or -50mm and should not be used other than for general guidance. If specific dimensions are required, enquiries should be made to the sales consultant. The floor plans shown are not to scale. Measurements are based on the original drawings. Slight variations may occur during construction.

The illustrations shown are computer generated impressions of how the property may look and are indicative only. External details or finishes may vary on individual plots and homes may be built in either detached or attached styles depending on the development layout. Exact specifications, window styles and whether a property is left or right handed may differ from plot to plot. Please speak to our sales consultant for specific plot details.

Alternative layout applies to selected plots only.

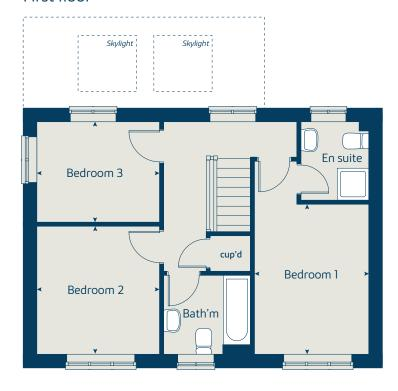
Please speak to our sales consultant for further details.

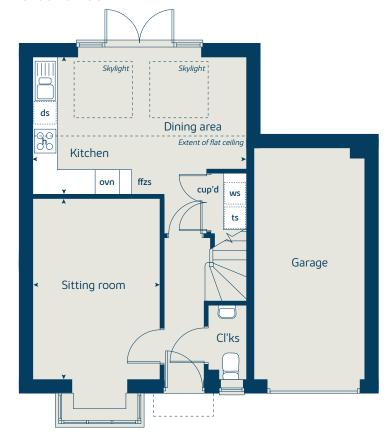
Produced by the Vistry Group Design Studio.

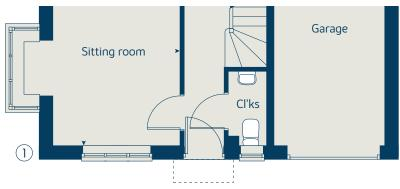
When you have finished with this leaflet please recycle it.
630-CZ502 DS09059 / 11.24



First floor









The Calder



The Calder

3 bedroom home

Ground floor	metre	s feet / inches
Kitchen / dining area	5.20 x 4.20	0 17' 0" x 13' 9"
Sitting room	4.40 x 3.20) 14′ 5″ x 10′ 5″
First floor		
Bedroom 2	4.20 x 2.90) 13' 9" x 9' 6"
Bedroom 3	2.20 x 2.10	7' 2" x 6' 10"
Second floor		
Bedroom 1	7.40 x 4.20	24' 3" x 13' 9"
	oven ffzs	fridge freezer space
h	hob cup'o	d cupboard
ds dishwasher s	pace < >	measuring points
ws washing machine s	pace	

The New Calder | 630-CZ502 |

The floorplan has been produced for illustrative purposes only. Room sizes shown are between arrow points as indicated on plan. The dimensions have tolerances of + or -50mm and should not be used other than for general guidance. If specific dimensions are required, enquiries should be made to the sales consultant. The floor plans shown are not to scale. Measurements are based on the original drawings. Slight variations may occur during construction.

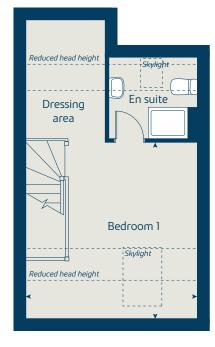
The illustrations shown are computer generated impressions of how the property may look and are indicative only. External details or finishes may vary on individual plots and homes may be built in either detached or attached styles depending on the development layout. Exact specifications, window styles and whether a property is left or right handed may differ from plot to plot. Please speak to our sales consultant for specific plot details.

Produced by the Vistry Group Design Studio.

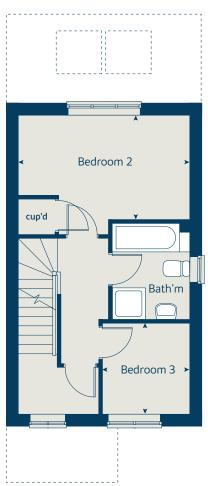
When you have finished with this leaflet please recycle it.
630-CZ502 DS09059 / 11.24

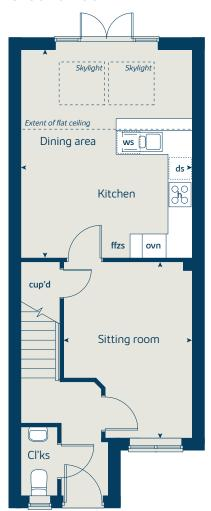


Second floor



First floor







The Kingfisher



The Kingfisher

3 bedroom home

Ground floor Kitchen / dining area Sitting room	5.60	netres x 3.30 x 3.10	feet / inches 18' 4" x 10' 9" 18' 4" x 10' 2"
First floor			
Bedroom 1	4.60	x 3.40	15' 1" x 11' 1"
Bedroom 2	3.40	x 3.30	11' 1" x 10' 9"
Bedroom 3	3.40	k 2.20	11' 1" x 7' 2"
ovn o	ven	ffzr	fridge freezer
h	hob	cup'd	cupboard
ds dishwasher sp	oace	< ≻	measuring points
ws washing machine sp	oace		

The Kingfisher | 630-CZ502 |

The floorplan has been produced for illustrative purposes only. Room sizes shown are between arrow points as indicated on plan. The dimensions have tolerances of + or -50mm and should not be used other than for general guidance. If specific dimensions are required, enquiries should be made to the sales consultant. The floor plans shown are not to scale. Measurements are based on the original drawings. Slight variations may occur during construction.

The illustrations shown are computer generated impressions of how the property may look and are indicative only. External details or finishes may vary on individual plots and homes may be built in either detached or attached styles depending on the development layout. Exact specifications, window styles and whether a property is left or right handed may differ from plot to plot. Please speak to our sales consultant for specific plot details.

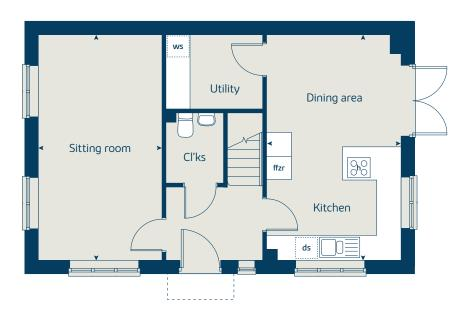
Produced by the Vistry Group Design Studio.

When you have finished with this leaflet please recycle it.
630-C7502 DS09059 / 11 24



First floor







The Kittiwake



The Kittiwake 3 bedroom home

Ground floor Kitchen / dining area Sitting room	5.60	x 3.30 x 3.10	feet / inches 18' 4" x 10' 9" 18' 4" x 10' 2"
First floor			
Bedroom 1	4.60	3.40	15' 1" x 11' 1"
Bedroom 2	3.40 >	3.30	11' 1" x 10' 9"
Bedroom 3	3.40 >	2.20	11' 1" x 7' 2"
ovn o	ven	ffzr	fridge freezer
h	hob	cup'd	cupboard
ds dishwasher sp	oace	< ≻	measuring points
ws washing machine sp	oace		

The Kittiwake | 630-CZ502 |

The floorplan has been produced for illustrative purposes only. Room sizes shown are between arrow points as indicated on plan. The dimensions have tolerances of + or -50mm and should not be used other than for general guidance. If specific dimensions are required, enquiries should be made to the sales consultant. The floor plans shown are not to scale. Measurements are based on the original drawings. Slight variations may occur during construction.

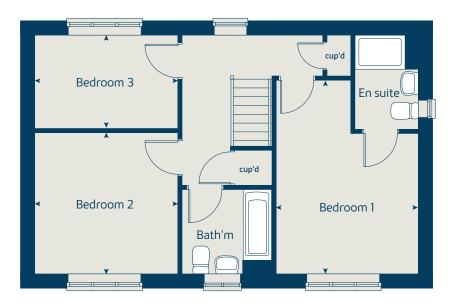
The illustrations shown are computer generated impressions of how the property may look and are indicative only. External details or finishes may vary on individual plots and homes may be built in either detached or attached styles depending on the development layout. Exact specifications, window styles and whether a property is left or right handed may differ from plot to plot. Please speak to our sales consultant for specific plot details.

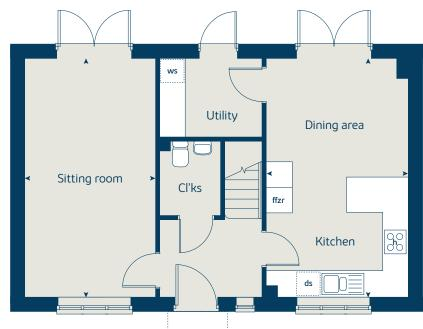
Produced by the Vistry Group Design Studio.

When you have finished with this leaflet please recycle it.
630-C7502 DS09059 / 11 24



First floor







The Dunham



The Dunham

4 bedroom home

n	netres	feet / inches
5.30 x 4.90		17' 4" x 16' 0"
5.30 x 3.00		17' 4" x 9' 10"
3.10	x 2.70	10' 2" x 8' 10"
2.70 x 2.30		8' 10" x 7' 6"
2.50 x 1.90		8' 2" x 6' 2"
5.30	x 4.30	17' 4" x 14' 1"
ven	ffzr	integrated fridge freezer
hob	cup'd	cupboard
ace	< ≻	measuring points
	5.30 5.30 3.10 2.70 2.50	5.30 x 3.00 3.10 x 2.70 2.70 x 2.30 2.50 x 1.90 5.30 x 4.30 ven ffzr hob cup'd vace

The Dunham | 630-CZ502 |

The floorplan has been produced for illustrative purposes only. Room sizes shown are between arrow points as indicated on plan. The dimensions have tolerances of + or -50mm and should not be used other than for general guidance. If specific dimensions are required, enquiries should be made to the sales consultant. The floor plans shown are not to scale. Measurements are based on the original drawings. Slight variations may occur during construction.

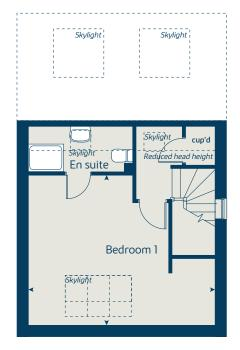
The illustrations shown are computer generated impressions of how the property may look and are indicative only. External details or finishes may vary on individual plots and homes may be built in either detached or attached styles depending on the development layout. Exact specifications, window styles and whether a property is left or right handed may differ from plot to plot. Please speak to our sales consultant for specific plot details.

Produced by the Vistry Group Design Studio.

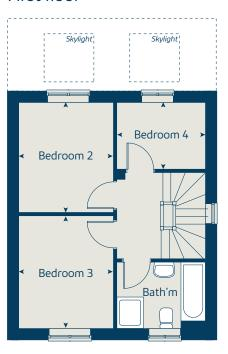
When you have finished with this leaflet please recycle it.
630-CZ502 DS09059 / 11.24

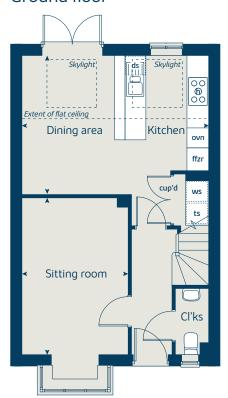


Second floor



First floor







The Skylark



The Skylark

4 bedroom home

Ground floor Kitchen / dining area Sitting room		x 3.30 x 3.20	feet / inches 17' 4" x 10' 9" 12' 9" x 10' 5"
First floor			
Bedroom 1	4.20	x 3.70	13' 9" x 12' 1"
Bedroom 2	4.20 >	× 2.80	13' 9" x 9' 2"
Bedroom 3	4.20 >	× 2.80	13' 9" x 9' 2"
Bedroom 4	3.10	k 3.00	10' 2" x 9' 10"
ovn	oven	ffzr	integrated fridge freezer
h	hob	ts	tumble dryer space
ds dishwasher s	pace	cup'd	cupboard
ws washing machine s	pace	< ≻	measuring points

The Skylark | 630-CZ502 |

The floorplan has been produced for illustrative purposes only. Room sizes shown are between arrow points as indicated on plan. The dimensions have tolerances of + or -50mm and should not be used other than for general guidance. If specific dimensions are required, enquiries should be made to the sales consultant. The floor plans shown are not to scale. Measurements are based on the original drawings. Slight variations may occur during construction.

The illustrations shown are computer generated impressions of how the property may look and are indicative only. External details or finishes may vary on individual plots and homes may be built in either detached or attached styles depending on the development layout. Exact specifications, window styles and whether a property is left or right handed may differ from plot to plot. Please speak to our sales consultant for specific plot details.

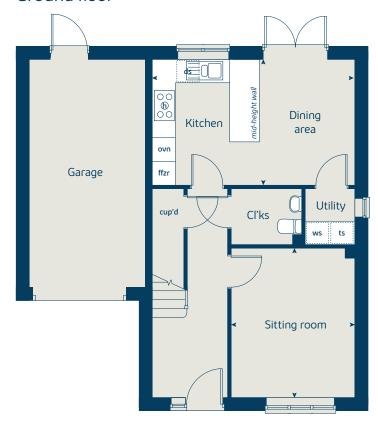
Produced by the Vistry Group Design Studio.

When you have finished with this leaflet please recycle it.
630-C7502 DS09059 / 11 24



First floor







The Starling



The Starling 4 bedroom home

Grou	ınd floor		metre	:S	feet / inches
Kitch	nen / dining area	5.67	7 x 4.2	5	18' 7" x 13' 11"
Sittir	ng room	4.35	x 3.4	3	14' 3" x 11' 3"
Firet	floor				
11130	11001				
Bedr	oom 1	4.35	x 3.3	7	14' 3" x 11' 0"
Bedr	oom 2	4.50	x 3.2	4	14' 9" x 10' 7"
Bedr	oom 3	3.67	7 x 3.2	4	12' 0" x 10' 7"
Bedr	oom 4	3.37	7 x 3.0	7	11' 0" x 10' 0"
ovn	tall o	ven	ffzr	int	tegrated fridge freezer
h	-	nob	cup'	d	cupboard
ds	dishwasher sp	ace	cyl		hot water cylinder
ws	washing machine sp	ace	< >		measuring points

The Starling | 630-CZ502 |

The floorplan has been produced for illustrative purposes only. Room sizes shown are between arrow points as indicated on plan. The dimensions have tolerances of + or -50mm and should not be used other than for general guidance. If specific dimensions are required, enquiries should be made to the sales consultant. The floor plans shown are not to scale. Measurements are based on the original drawings. Slight variations may occur during construction.

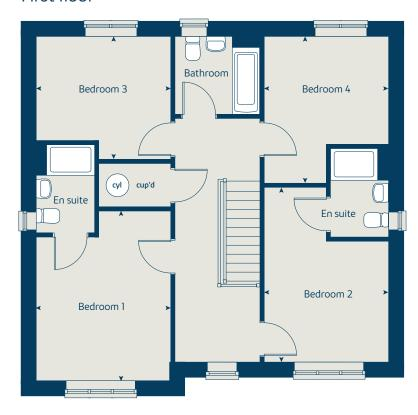
The illustrations shown are computer generated impressions of how the property may look and are indicative only. External details or finishes may vary on individual plots and homes may be built in either detached or attached styles depending on the development layout. Exact specifications, window styles and whether a property is left or right handed may differ from plot to plot. Please speak to our sales consultant for specific plot details.

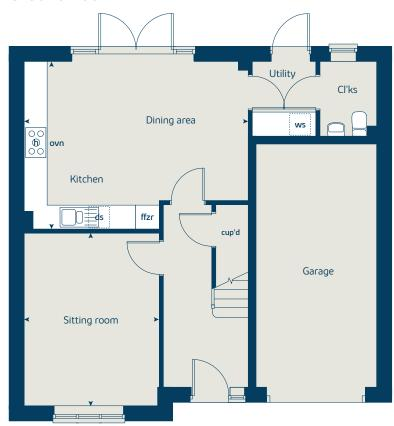
Produced by the Vistry Group Design Studio.

When you have finished with this leaflet please recycle it.
630-CZ502 DS09059 / 11.24



First floor







The Stratford



The Stratford

4 bedroom home

Ground floor Kitchen / dining area Sitting room	8.90	netres x 3.90 x 3.20	feet / inches 29' 2" x 12' 9" 23' 7" x 10' 5"
First floor			
Bedroom 1	4.00	x 3.30	13' 1" x 10' 9"
Bedroom 2	3.30	x 3.00	10' 9" x 9' 10"
Bedroom 3	3.20	x 2.60	10' 5" x 8' 6"
Bedroom 4	3.00	x 2.20	9' 10" x 7' 2"
ovn	oven	ffzr	integrated fridge freezer
h	hob	cup'd	cupboard
ds dishwasher s	pace	ts	tumble dryer space
ws washing machine s	pace	< ≻	measuring points

The Skylark | 630-CZ502 |

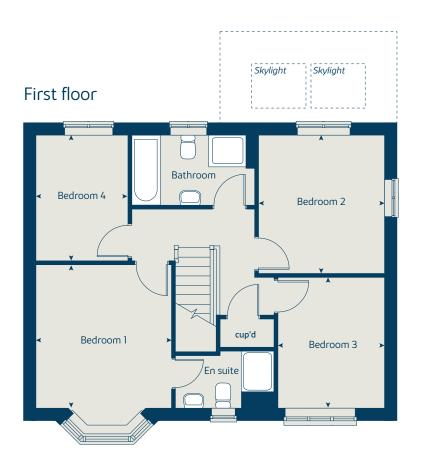
The floorplan has been produced for illustrative purposes only. Room sizes shown are between arrow points as indicated on plan. The dimensions have tolerances of + or -50mm and should not be used other than for general guidance. If specific dimensions are required, enquiries should be made to the sales consultant. The floor plans shown are not to scale. Measurements are based on the original drawings. Slight variations may occur during construction.

The illustrations shown are computer generated impressions of how the property may look and are indicative only. External details or finishes may vary on individual plots and homes may be built in either detached or attached styles depending on the development layout. Exact specifications, window styles and whether a property is left or right handed may differ from plot to plot. Please speak to our sales consultant for specific plot details.

(1) Alternative side elevation applies to selected plots only. Please speak to our sales consultant for further details.

Produced by the Vistry Group Design Studio. When you have finished with this leaflet please recycle it. 630-CZ502 DS09059 / 11.24









The Wellington



The Wellington

4 bedroom home

Ground f	loor	metres	feet / inches				
Kitchen / o	dining / family area	7.40 x 5.20	24' 3" x 17' 0"				
Sitting roo	om	4.50 x 3.50	14' 9" x 11' 5"				
First floo	r						
Bedroom	1	4.50 x 4.10	14' 9" x 13' 5"				
Bedroom 2	2	3.20 x 2.80	10' 5" x 9' 2"				
Bedroom :	3	3.10 x 2.40	10' 2" x 7' 10"				
Bedroom	4	3.00 x 2.30	9' 10" x 7' 6"				
ovn	oven	ts ti	umble dryer space				
h	hob	ffzr	fridge freezer				
ds	dishwasher space	cup'd	cupboard				
ws was	hing machine space	4 ×	measuring points				

The Skylark | 630-CZ502 |

The floorplan has been produced for illustrative purposes only. Room sizes shown are between arrow points as indicated on plan. The dimensions have tolerances of + or -50mm and should not be used other than for general guidance. If specific dimensions are required, enquiries should be made to the sales consultant. The floor plans shown are not to scale. Measurements are based on the original drawings. Slight variations may occur during construction.

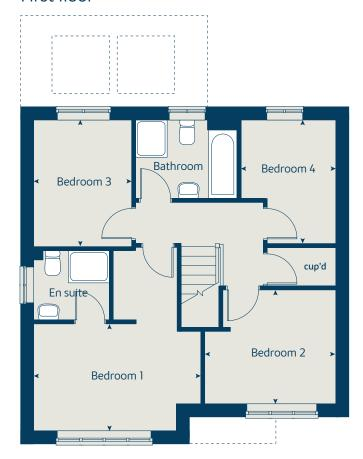
The illustrations shown are computer generated impressions of how the property may look and are indicative only. External details or finishes may vary on individual plots and homes may be built in either detached or attached styles depending on the development layout. Exact specifications, window styles and whether a property is left or right handed may differ from plot to plot. Please speak to our sales consultant for specific plot details.

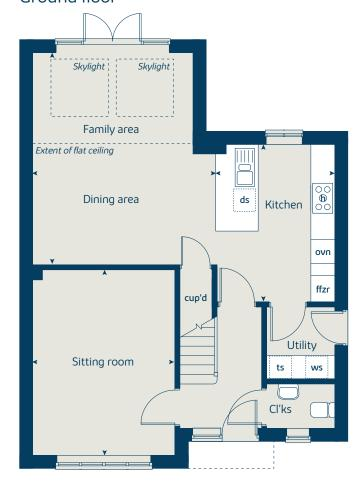
Produced by the Vistry Group Design Studio.

When you have finished with this leaflet please recycle it.
630-CZ502 DS09059 / 11.24



First floor







Coppice Green

Pickford Gate

Specification

bovishomes.co.uk



Coppice Green

Pickford Gate

Use this guide to see what features are included in your new home. Your sales consultant will be happy to discuss the **Select** range of extras available.

	2 bedroom	The Irwell	3 bedroom	The Ashop	The Longford	The Ashbourne	The Calder	The Kingfisher	The Kittiwake	4 bedroom	The Dunham	The Skylark	The Starling	The Stratford	The Wellington
Kitchen															
Choice of Standard fitted kitchen (doors and worktops)		•		•	•	•	•	•	•		•	•	•	•	
Stainless steel sink and drainer (single bowl) with chrome mixer tap		•													
Stainless steel sink and drainer (single and a half bowl) with chrome mixer tap				•	•	•	•	•	•		•	•	•	•	
Stainless steel sink and drainer (single bowl) with chrome mixer tap in utility														•	
Hob with built-in single underoven, with stainless steel splashback and curved glass chimney hood				•					•						
Hob with built-in double high level oven, with glass splashback and curved glass chimney hood											•	•	•	•	
Integrated 50 / 50 fridge freezer											•	•	•	•	
Fridge / freezer space		•		•				-	•						
Space for dishwasher with plumbing and electrics				•							•		•	•	
Space for washing machine with plumbing and electrics in kitchen		•		•				-			•		•	•	
Space for washing machine and tumble dryer^ with plumbing and electrics in utility / cupboard				•					•		•		•		
Pendant light fitting		•		•				-			•	•	•	•	
Bathrooms and en suite(s)			1							1					
Ideal Standard contemporary white sanitaryware				•			•		•		•		•	•	
Ideal Standard close coupled WC to cloakroom															
Handheld hair wash attachment											•			•	
Shower over the bath (full height tiling to length and side of bath)															
ldeal Standard low profile shower tray with glass enclosure to bedroom 1 en suite (and to bedroom 2 en suite where applicable)				•					•		•	•	•	•	
Choice of Standard Porcelanosa wall tiling (splashback, 450mm over bath, and full-height to shower cubicle)*				•					•		•	•	•		
Chrome bezel LED bulkhead to bathroom and en suite(s)				•			•	-	•		•	•	•	•	
Chrome towel warmer in bathroom and en suite(s)											•	•	•	•	
Waste water heat recovery system				•	•	•		-	•		•	-	-	•	

- Fitted as standard included in the property
 Subject to stage of construction
 Tumble Dryer space, applicable to specific plots only. Please see sales consultant for further information.







Doors and Windows

-	Front door with multi-point security locking system and security chain
•	Chrome plated front door numerals
•	PVCu double glazing to windows
•	Double glazed PVCu French doors
•	Internal doors to be Cottage style pre-primed with Satin finish handles
•	Paving outside French door
	General
-	PV solar panels
•	Car charging point
•	White painted walls and smooth white ceilings
•	Combined usb / double sockets in kitchen and bedroom 1
•	Multi-media point in sitting room
•	TV point to bedroom 1 and family room (where applicable)
•	Master telephone socket to lounge (plus to study where shown)
•	Gas central heating with wall mounted combi-boiler, programme selector and room thermostat(s)
	Gas central heating with wall mounted boiler and separate hot water cylinder, programme selector and room thermostat(s)
•	Thermostatic valves to all radiators (with the exception of rooms with separate thermostat control)
-	Fitted external tap
•	External light fitted to front porch and wiring for external light to rear door
•	Mains wired smoke detectors with battery back-up
•	Power and lighting to 'on plot' garage (where applicable)
•	Battery powered Carbon Monoxide detector (wall mounted) to be provided for each floor
•	Enclosed fenced rear garden, and garden gate (where applicable)
•	Landscaped front gardens
•	NHBC Buildmark cover
-	First two years' customer service support from Bovis Homes

•	•	•	•	•
•	•	•	•	•
•	•	•	•	•
•	•	•	•	•
•	•	•	•	•
•	•	•	•	•

•	•	•	•	•	•	•	•	•	•	
•	•	•	•	•	•	•	•	•	•	
•	•	•	•	•	•	•	•	•	•	
•	•	•	•	•	•	•	•	•	•	
•	•	•	•	•	•	•	•	•	•	
•	•	•	•	•	•	•	•	•	•	
•	•	•	•	•	•	•	•	•	•	
•	•	•	•	•	•	•	•	•	•	
•	•	•	•	•	•	•	•	•	•	
•	•	•	•	•	•	•	•	•	•	
•	•	•	•		•					
				•			•	•	•	
•	•	•	•	•	•	•	•	•	•	
•	•	•	•	•	•	•	•	•	•	
•	•	•	•	•	•	•	•	•	•	
•	•	•	•	•	•	•	•	•	•	
•	•	•	•	•	•	•	•	•	•	
•	•	•	•	•	•	•	•	•	•	
•	•	•	•	•	•	•	•	•	•	
•	•	•	•	•	•	•	•	•	•	L
•	•	•	•	•	•	•	•	•	•	L

So much choice...

Part of the excitement of buying a new home is the thrill of being the first person to live in the property and having a brand new contemporary kitchen and modern bathroom. Our premium brand partners ensure that all of our fixtures and fittings comply with the latest Government building regulations and only branded appliances are installed in your new home.

Once you know what specification comes included, you'll have a choice from our specially selected tiles for your kitchen and bathrooms, as well as kitchen worktops and cupboard doors. You can then use the Bovis Homes Select brochure to add the finishing touches to your home to make it extra special for you!

From personalising your bathrooms with stunning ceramics, or adding smooth sliding wardrobes to your master bedroom, there are a wide range of additional options and upgrades available.

The availability of items is subject to the stage of build, and can vary by development and house type. Our sales consultants will be happy to provide guidance.







The specification shown is correct at the time of production. Bovis Homes is continually reviewing and updating the specification on all house / apartment types and therefore reserves the right to change specification details. Photographs depict typical Bovis Homes interiors and may include optional upgrades. For full details regarding the current specification and finishes, please speak to our sales consultant.

Produced by the Vistry Group Design Studio.

When you have finished with this leaflet please recycle it.

630-CZ502 DS09059 / 11.24

