Orchard Park

Kirdford







Orchard Park Kirdford

A taste of local life

bovishomes.co.uk







Welcome to Orchard Park

This exciting new development is in the pretty West Sussex village of Kirdford, close to the South Downs National Park and within easy reach of the south coast

You'll find essentials and much more at the award-winning Kirdford Village Stores complete with café and there are two local pubs, a village hall and Recreation Ground.

The vibrant market town of Petworth is just six miles away and boasts a wide range of independent shops and local services, while Horsham with its regular markets and events, is just ten miles.

Explore the stunning South Downs, 5-miles away, or take in some sea air at the popular seaside resort of Bognor Regis, 23 miles away.

For commuters, or city-lovers, trains from Billingshurst Railway Station, 6.1 miles away, take 90-minutes to London Victoria and for international travel, Heathrow Airport is about an hour's drive.Our range of 2, 3 and 4 bedroom homes embrace contemporary design while retaining classic architecture and traditional build quality. They include popular features such as open-plan living areas, stylish fitted kitchens, bi-fold doors and spacious master bedrooms with en suites.

So, if you're looking for a new home in the beautiful West Sussex countryside, your search ends here!

The perfect position

Education for everyone

Plaistow Preschool takes little ones aged from 2 to 5 years and is 2.4 miles away, as is Plaistow and Kirdford Primary School, that caters for children aged from 4 to 11.

For senior students Weald Community School and Sixth Form is in Billingshurst, 7 miles away, and takes students aged from 11 to 19.

Haslemere has a number of independents including The Royal School, for day and boarding pupils from nursery age to sixth form and St Edmund's School, for children aged from 2 to 16 years

Billingshurst Leisure Centre

6.1 miles | 13 mins drive



Billingshurst Railway Station 6.1 miles | 13 mins drive



Orchard

Park

Kirdford Village Stores

0.2 mile | 4 mins walk





Kirdford Village Hall

0.4 miles | 1 mins drive



The Weald Community School 6.1 miles | 13 mins drive





The Foresters Arms

0.3 miles | 7 mins walk



Plaistow and Kirdford Primary School

3.1 miles | 7 mins drive



Mackrel's Common 0.7 miles | 11 mins drive



Distances and timings are approximate and for reference only. Calculated using maps.google.co.uk







Personalise your new home with upgrades and extras from our **Select** range, where the choice is yours

Customise your kitchen with stylish worktops and the latest modern appliances and personalise your bathrooms with stunning ceramics.

Using the **Select** range there are various options allowing you to create your perfect property which is truly unique to you.

You can personalise every space in your home from kitchen cupboards and electrics to built in wardrobes and if you have a preference for flooring, you can select from our diverse range that includes luxurious carpets, stylish Karndean, ceramics and vinyl.

Pick up a **Select** brochure sales consultant today to find an extensive list of items available, including:

- Quartz or Granite worktops
- A selection of kitchen packages including integrated appliances
- Flooring
- Built-in wardrobes
- Upgraded tiling and many more!

The choice is yours - with **Select**.



Purchase assistance schemes

Wherever you are in the home-buying market - a first-time buyer, looking to step up the property ladder or a downsizer - we have a variety of great purchase assistance schemes!

Smooth Move

Are you an existing home owner? Our Smooth Move service is designed to help you sell your old property quickly so that you can make the move into a brand new Bovis Home. We'll deal with the estate agents on your behalf, and even pay the estate agents' fees when your house is sold!

Home Exchange

Are you an existing home owner? Our Home Exchange scheme is the simple way to make sure you don't lose out on your brand new Bovis Home – and saves you time and money along the way. We'll buy your property at market value, therefore there are no last minute 'drop-outs', you avoid estate agents fees, and there are no price renegotiations late in the day!

Armed Forces



Helping members of the Armed Forces to own a home with assistance from Bovis Homes, the government and the Ministry of Defence.



Orchard Park

Plaistow Road, Kirdford West Sussex RH14 0JR 01403 582125

From Billingshurst


- Starting from the A272, take Kirdford Road to Plaistow Road
- At the roundabout take the 2nd exit
- Turn right onto Durbans Road
- Turn left onto Kirdford Road
- Turn right onto Village Road
- Turn right onto Plaistow Road and you will find Orchard Park on your right hand side.

When you have finished with this leaflet please recycle it.

Cover photograph of local area in Kirdford. Not view from the development. The streetscene has been produced for illustrative purposes only, please check the details of the homes you are interested in with the sales consultant.

Vistry South East region

Linden House, Guards Avenue, Caterham, Surrey CR3 5XL. Telephone: 01883 334 400



DS03523 / 03.24



Orchard Park

Kirdford

1 bedroom homes





2 bedroom homes

The Hedgerow

The Brook

3 bedroom homes

The Royal

The Spring

The Seedling

The Spinney

4 bedroom home

The Grove

The Evergreen

The Summer

The Paddock

Pre-sold homes

1 bedroom homes

2 bedroom homes

3 bedroom homes

Sage Homes
built by Bovis Homes
v visitor space

ss substation

gf gas farm

bcp bin collection point

oos public open space

leap local equipped area of play











1 bedroom Sage Home

Homes 45 & 47 - First floor only





1 bedroom Sage Home

Homes 45 & 47

	metres	feet / inches
Kitchen / dining / sitting room	7.66 x 3.75	25′ 2″ x 12′ 3″
Bedroom 1	4.12 x 3.78	13′ 6″ x 12′ 5″

ovn	oven	ffzs	fridge freezer space
h	hob	cup'd	cupboard
ds	dishwasher space	< ≻	measuring points
ws	washing machine space		

The floorplan has been produced for illustrative purposes only. Room sizes shown are between arrow points as indicated on plan. The dimensions have tolerances of + or -50mm and should not be used other than for general guidance. If specific dimensions are required, enquiries should be made to the sales consultant. The floor plans shown are not to scale. Measurements are based on the original drawings. Slight variations may occur during construction.

The illustrations shown are computer generated impressions of how the property may look and are indicative only. External details or finishes may vary on individual plots and homes may be built in either detached or attached styles depending on the development layout. Exact specifications, window styles and whether a property is left or right handed may differ from plot to plot. Please speak to our sales consultant for specific plot details.

Produced by the Vistry Group Design Studio. When you have finished with this leaflet please recycle it. 135-L4830 DS03523 / 05.24



First floor





1 bedroom Sage Home

Homes 44 & 46 - Ground floor only





1 bedroom Sage Home

Homes 44 & 46

	metres	feet / inches
Kitchen / dining / sitting room	7.66 x 3.53	25′ 2″ x 11′ 7′
Bedroom 1	4.21 x 2.76	13′ 10″ x 9′ 1′

ovn	oven	ffzs	fridge freezer space
h	hob	cup'd	cupboard
ds	dishwasher space	< ≻	measuring points
ws \	washing machine space		

The floorplan has been produced for illustrative purposes only. Room sizes shown are between arrow points as indicated on plan. The dimensions have tolerances of + or -50mm and should not be used other than for general guidance. If specific dimensions are required, enquiries should be made to the sales consultant.

The floor plans shown are not to scale. Measurements are based on the original drawings. Slight variations may occur during construction.

The illustrations shown are computer generated impressions of how the property may look and are indicative only. External details or finishes may vary on individual plots and homes may be built in either detached or attached styles depending on the development layout. Exact specifications, window styles and whether a property is left or right handed may differ from plot to plot. Please speak to our sales consultant for specific plot details.

Produced by the Vistry Group Design Studio.

When you have finished with this leaflet please recycle it. $135-L4830\ DS03523/05.24$









The Hedgerow



The Hedgerow 2 bedroom home

Ground floor metres feet / inches 22' 10" x 7' 0" Kitchen 3.60 x 2.13 Sitting / dining area 4.50 x 3.84 14' 9" x 12' 7"

First floor

Bedroom 1	4.50 x 2.82	14' 9" x 9' 3"
Bedroom 2	4.50 x 2.30	14' 9" x 7' 7"

The Hedgerow | Type B L4830 |
This floorplan has been produced for illustrative purposes only. Room sizes shown are between arrow points as indicated on plan. The dimensions have tolerances of + or -50mm and should not be used other than for general guidance. If specific dimensions are required, enquiries should be made to the sales consultant.

Windows apply to selected plots only. Please see sales consultant for further details.

fridge freezer space	ffzs	oven	ovn
cupboard	cup'd	hob	h
measuring points	< ≻	dishwasher space	ds
		washing machine space	WS

Please refer to the sales consultant for specific plot details as the illustrations shown are computer generated impressions of how the property may look so are indicative only. External details or finishes may vary on individual plots and homes may be built in either detached or attached styles depending on the development layout. Exact specifications, window styles and whether a property is left or right handed may differ from plot to plot.

The floorplans shown are not to scale. Measurements are based on the original drawings. Slight variations may occur during construction.

Produced by the Vistry Group Design Studio.

When you have finished with this leaflet please recycle it.

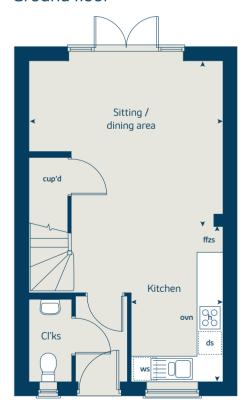
135-L4830 DS03523 / 05.24



First floor



Ground floor





The Brook



The Brook

2 bedroom home

Ground floor	metres	feet / inches
Kitchen	3.60 x 2.13	11' 10" x 7' 0"
Sitting / dining room	4.50 x 3.76	14' 9" x 12' 4"

First floor

Bedroom 1	4.50 x 2.82	14' 9" x 9' 3"
Bedroom 2	4.50 x 2.30	14' 9" x 7' 7"

The Brook | Type B2 L4830 |

This floorplan has been produced for illustrative purposes only. Room sizes shown are between arrow points as indicated on plan. The dimensions have tolerances of + or -50mm and should not be used other than for general guidance. If specific dimensions are required, enquiries should be made to the sales consultant.

ovn	oven	ffzs	fridge freezer space
h	hob	cup'd	cupboard
ds	dishwasher space	< ≻	measuring points
ws	washing machine space		

Please refer to the sales consultant for specific plot details as the illustrations shown are computer generated impressions of how the property may look so are indicative only. External details or finishes may vary on individual plots and homes may be built in either detached or attached styles depending on the development layout. Exact specifications, window styles and whether a property is left or right handed may differ from plot to plot.

The floorplans shown are not to scale. Measurements are based on the original drawings. Slight variations may occur during construction.

Produced by the Vistry Group Design Studio.

When you have finished with this leaflet please recycle it.

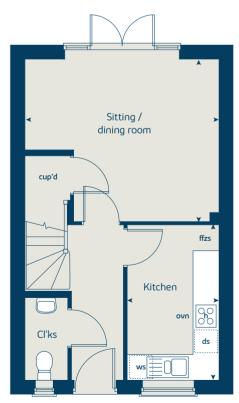
135-L4830 DS03523 / 05.24



First floor



Ground floor





The Seedling



The Seedling 3 bedroom home

Ground floor	metres	feet / inches
Kitchen / dining / sitting room	9.24 x 3.84	30' 4" x 12' 7"
Bedroom 1	6.71 x 3.67	22' 0" x 12' 0"
Bedroom 2	4.20 x 3.31	13' 9" x 10' 10"
Bedroom 3	4.44 x 2.65	14' 7" x 8' 8"

The Seedling | Type C L4830 |

This floorplan has been produced for illustrative purposes only. Room sizes shown are between arrow points as indicated on plan. The dimensions have tolerances of + or -50mm and should not be used other than for general guidance. If specific dimensions are required, enquiries should be made to the sales consultant.

ovn	oven	ffzs	fridge freezer space
h	hob	cup'd	cupboard
ds	dishwasher space	< ≻	measuring points
WS	washing machine space		

Please refer to the sales consultant for specific plot details as the illustrations shown are computer generated impressions of how the property may look so are indicative only. External details or finishes may vary on individual plots and homes may be built in either detached or attached styles depending on the development layout. Exact specifications, window styles and whether a property is left or right handed may differ from plot to plot.

The floorplans shown are not to scale. Measurements are based on the original drawings. Slight variations may occur during construction.

Produced by the Vistry Group Design Studio.

When you have finished with this leaflet please recycle it.

135-L4830 DS03523 / 05.24









The Royal



The Royal 3 bedroom home

Ground floor	metres	feet / inches
Kitchen / dining room	5.51 x 3.02	18' 1" x 9' 11"
Sitting room	4.72 x 3.08	15' 6" x 10' 1"
First floor		
Bedroom 1	4.33 x 2.63	14' 2" x 8' 8"
Bedroom 2	3.15 x 3.02	10' 4" x 9' 11"
Bedroom 3	3.19 x 2.29	10' 6" x 7' 5"

The Royal | Type D L4830 |

This floorplan has been produced for illustrative purposes only. Room sizes shown are between arrow points as indicated on plan. The dimensions have tolerances of + or -50mm and should not be used other than for general guidance. If specific dimensions are required, enquiries should be made to the sales consultant.

ovn	oven	ffzs	fridge freezer space
h	hob	cup'd	cupboard
ds	dishwasher space	< ≻	measuring points
ws	washing machine space		

Please refer to the sales consultant for specific plot details as the illustrations shown are computer generated impressions of how the property may look so are indicative only. External details or finishes may vary on individual plots and homes may be built in either detached or attached styles depending on the development layout. Exact specifications, window styles and whether a property is left or right handed may differ from plot to plot.

The floorplans shown are not to scale. Measurements are based on the original drawings. Slight variations may occur during construction.

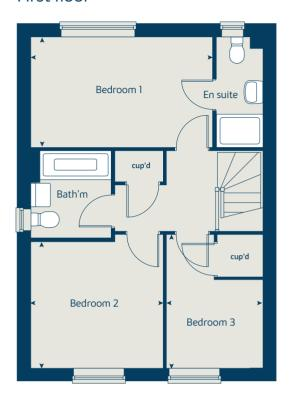
Produced by the Vistry Group Design Studio.

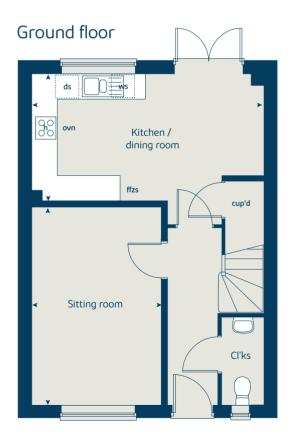
When you have finished with this leaflet please recycle it.

135-L4830 DS03523 / 05.24



First floor







The Spring



The Spring 3 bedroom home

Ground floor	metres	feet / inches
Kitchen / dining room	5.75 x 3.00	18' 10" x 9' 10"
Sitting room	5.75 x 3.10	18' 10" x 10' 2"

First floor

Bedroom 1	4.26 x 3.18	14' 0" x 10' 5"
Bedroom 2	3.08 x 2.85	10' 1" x 9' 4"
Bedroom 3	3.08 x 2.83	10' 1" x 9' 3"

The Spring | Type D2 L4830 |

This floorplan has been produced for illustrative purposes only. Room sizes shown are between arrow points as indicated on plan. The dimensions have tolerances of + or -50mm and should not be used other than for general guidance. If specific dimensions are required, enquiries should be made to the sales consultant.

ovn	oven	ffzs	fridge freezer space
h	hob	cup'd	cupboard
ds	dishwasher space	< ≻	measuring points
ws	washing machine space		

Please refer to the sales consultant for specific plot details as the illustrations shown are computer generated impressions of how the property may look so are indicative only. External details or finishes may vary on individual plots and homes may be built in either detached or attached styles depending on the development layout. Exact specifications, window styles and whether a property is left or right handed may differ from plot to plot.

The floorplans shown are not to scale. Measurements are based on the original drawings. Slight variations may occur during construction.

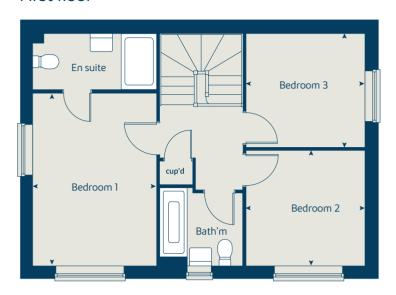
Produced by the Vistry Group Design Studio.

When you have finished with this leaflet please recycle it.

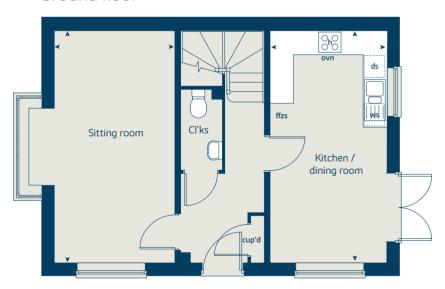
135-L4830 DS03523 / 05.24



First floor



Ground floor





The Spinney



The Spinney 3 bedroom home

Ground floor	metres	feet / inches
Kitchen	4.20 x 2.94	13' 9" x 9' 8"
Sitting / dining room	5.19 x 4.51	17' 0" x 14' 9"
First floor		
Bedroom 1	3.35 x 3.12	11' 0" x 10' 3"
Bedroom 2	3.16 x 3.06	10' 5" x 10' 0"
Bedroom 3	3.56 x 2.06	11' 8" x 6' 9"

The Spinney | Type G L4830 |

This floorplan has been produced for illustrative purposes only. Room sizes shown are between arrow points as indicated on plan. The dimensions have tolerances of + or -50mm and should not be used other than for general guidance. If specific dimensions are required, enquiries should be made to the sales consultant.

ovn	oven	ffzs	fridge freezer space
h	hob	cup'd	cupboard
ds	dishwasher space	∢ ≻	measuring points
WS	washing machine space		

Please refer to the sales consultant for specific plot details as the illustrations shown are computer generated impressions of how the property may look so are indicative only. External details or finishes may vary on individual plots and homes may be built in either detached or attached styles depending on the development layout. Exact specifications, window styles and whether a property is left or right handed may differ from plot to plot.

The floorplans shown are not to scale. Measurements are based on the original drawings. Slight variations may occur during construction.

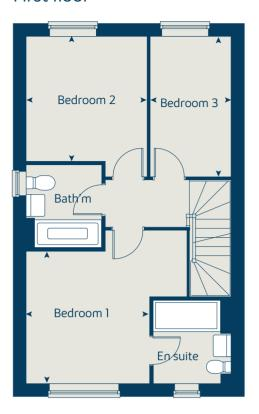
Produced by the Vistry Group Design Studio.

When you have finished with this leaflet please recycle it.

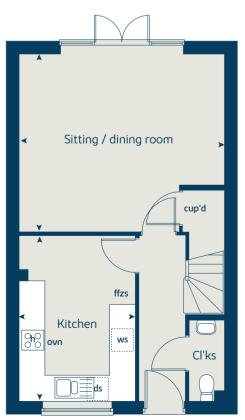
135-L4830 DS03523 / 05.24



First floor



Ground floor





The Grove



The Grove

4 bedroom home

Ground floor	metres	feet / inches
Kitchen / dining room	6.21 x 3.43	20' 4" x 11' 3"
Sitting room	5.55 x 3.73	18' 2" x 12' 3"
Study	2.81 x 2.56	9' 2" x 8' 3"

First floor

Bedroom 1	4.26 x 3.73	14' 0" x 12' 3"
Bedroom 2	3.59 x 3.01	11' 9" x 9' 11"
Bedroom 3	3.68 x 3.13	12' 1" x 10' 3"
Bedroom 4	2.81 x 2.56	9' 3" x 8' 5"

The Grove | Type F L4830 |

This floorplan has been produced for illustrative purposes only. Room sizes shown are between arrow points as indicated on plan. The dimensions have tolerances of + or -50mm and should not be used other than for general guidance. If specific dimensions are required, enquiries should be made to the sales consultant.

ovn	oven	ffzr	fridge freezer
h	hob	cyl	hot water cylinder
ds	dishwasher space	cup'd	cupboard
ws	washing machine space	< ≻	measuring points

Please refer to the sales consultant for specific plot details as the illustrations shown are computer generated impressions of how the property may look so are indicative only. External details or finishes may vary on individual plots and homes may be built in either detached or attached styles depending on the development layout. Exact specifications, window styles and whether a property is left or right handed may differ from plot to plot.

The floorplans shown are not to scale. Measurements are based on the original drawings. Slight variations may occur during construction.

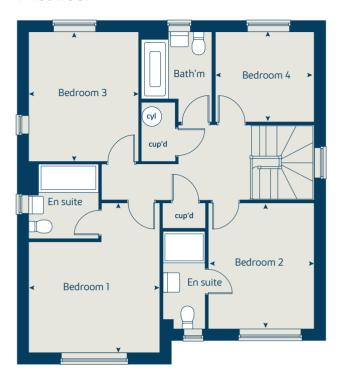
Produced by the Vistry Group Design Studio.

When you have finished with this leaflet please recycle it.

135-L4830 DS03523 / 05.24



First floor







The Paddock



The Paddock

4 bedroom home

Ground floor	metres	feet / inches
Kitchen / dining room	6.65 x 2.93	21' 10" x 9' 7"
Sitting room	6.65 x 4.08	21' 10" x 13' 5"
First floor		
Bedroom 1	4.14 x 3.52	13' 7" x 11' 7"
Bedroom 2	3.06 x 3.05	10' 0" x 10' 0"
Bedroom 3	3.52 x 3.00	11' 7" x 9' 10"
Bedroom 4	3.06 x 3.01	10' 0" x 9' 10"

The Paddock | Type E L4830 |

This floorplan has been produced for illustrative purposes only. Room sizes shown are between arrow points as indicated on plan. The dimensions have tolerances of + or -50mm and should not be used other than for general guidance. If specific dimensions are required, enquiries should be made to the sales consultant.

* Window applies to selected plots only. Please see sales consultant for further details.

ovn	oven	ffzs	fridge freezer space
h	hob	cup'd	cupboard
ds	dishwasher space	∢ ≻	measuring points
WS	washing machine space		

Please refer to the sales consultant for specific plot details as the illustrations shown are computer generated impressions of how the property may look so are indicative only. External details or finishes may vary on individual plots and homes may be built in either detached or attached styles depending on the development layout. Exact specifications, window styles and whether a property is left or right handed may differ from plot to plot.

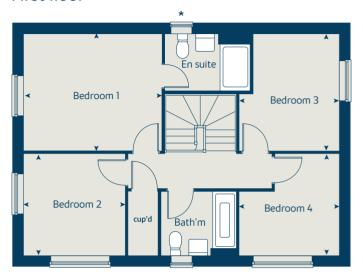
The floorplans shown are not to scale. Measurements are based on the original drawings. Slight variations may occur during construction.

Produced by the Vistry Group Design Studio.

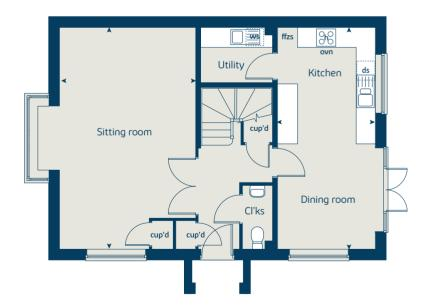
When you have finished with this leaflet please recycle it.

135-L4830 DS03523 / 05.24

First floor



Ground floor







The Summer



The Summer

4 bedroom home

Ground floor	metres	feet / inches
Kitchen / dining room	6.65 x 2.93	21' 10" x 9' 7"
Sitting room	6.65 x 4.08	21' 10" x 13' 5"

First floor

Bedroom 1	4.14 x 3.52	13' 7" x 11' 7"
Bedroom 2	3.06 x 3.05	10' 0" x 10' 0"
Bedroom 3	3.52 x 2.59	11' 7" x 8' 6"
Bedroom 4	3.06 x 3.01	10' 0" x 9' 10"

The Summer | Type E3 L4830 |

This floorplan has been produced for illustrative purposes only. Room sizes shown are between arrow points as indicated on plan. The dimensions have tolerances of + or -50mm and should not be used other than for general guidance. If specific dimensions are required, enquiries should be made to the sales consultant.

ovn	oven	ffzs	fridge freezer space
h	hob	cup'd	cupboard
ds	dishwasher space	∢ ≻	measuring points
ws	washing machine space		

Please refer to the sales consultant for specific plot details as the illustrations shown are computer generated impressions of how the property may look so are indicative only. External details or finishes may vary on individual plots and homes may be built in either detached or attached styles depending on the development layout. Exact specifications, window styles and whether a property is left or right handed may differ from plot to plot.

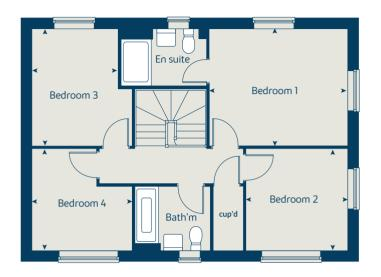
The floorplans shown are not to scale. Measurements are based on the original drawings. Slight variations may occur during construction.

Produced by the Vistry Group Design Studio.

When you have finished with this leaflet please recycle it.

135-L4830 DS03523 / 05.24

First floor









The Evergreen



The Evergreen

4 bedroom home

Ground floor	metres	feet / inches
Kitchen / dining room	6.65 x 2.93	21' 10" x 9' 7"
Sitting room	6.65 x 4.08	21' 10" x 13' 5"

First floor

Bedroom 1	4.14 x 3.52	13' 7" x 11' 7"
Bedroom 2	3.06 x 3.05	10' 0" x 10' 0"
Bedroom 3	3.52 x 2.59	11' 7" x 8' 6"
Bedroom 4	3.06 x 3.01	10' 0" x 9' 10"

The Evergreen | Type E2 L4830 |

This floorplan has been produced for illustrative purposes only. Room sizes shown are between arrow points as indicated on plan. The dimensions have tolerances of + or -50mm and should not be used other than for general guidance. If specific dimensions are required, enquiries should be made to the sales consultant.

ovn	oven	ffzs	fridge freezer space
h	hob	cup'd	cupboard
ds	dishwasher space	< ≻	measuring points
ws	washing machine space		

Please refer to the sales consultant for specific plot details as the illustrations shown are computer generated impressions of how the property may look so are indicative only. External details or finishes may vary on individual plots and homes may be built in either detached or attached styles depending on the development layout. Exact specifications, window styles and whether a property is left or right handed may differ from plot to plot.

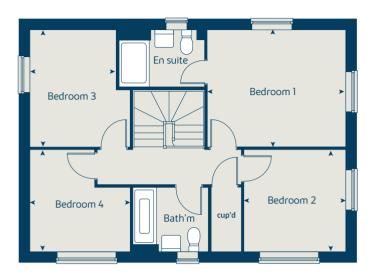
The floorplans shown are not to scale. Measurements are based on the original drawings. Slight variations may occur during construction.

Produced by the Vistry Group Design Studio.

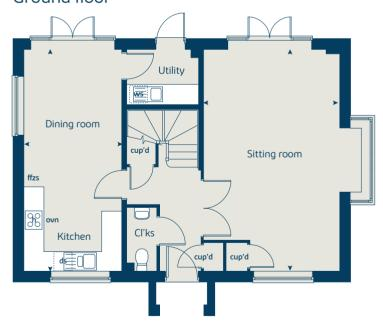
When you have finished with this leaflet please recycle it.

135-L4830 DS03523 / 05.24

First floor



Ground floor







Orchard Park Kirdford

Specification





Orchard Park Kirdford

Use this guide to see what features are included in your new home.

Kitchen

 Choice of Standard fitted kitchen (doors and worktops)
 Stainless steel sink and drainer (single bowl) with chrome mixer tap
 Indesit hob (60cm) with built-in single underoven, with stainless steel splashback and curved glass chimney hood
 Fridge / freezer space
 Space for dishwasher
 Space for washing machine with plumbing and electrics in kitchen

Bathrooms and en suite(s)

 Ideal Standard contemporary white Concept Air sanitary ware suite with Aquablade WC technology
 Handheld hair wash attachment
 Choice of standard Porcelanosa full height wall tiling*
 Chrome bezel LED bulkhead to bathroom and en suite(s)

Doors and Windows

Internal doors to be Cottage style pre-primed with Brass polished chrome finish handles	•	•
Paving outside French / bi-fold door and path to garage personnel door (where applicable)	-	

Fitted as standard - included in the property* Subject to stage of construction







General

	Certeral
	White painted walls and smooth white ceilings
	Combined usb / double socket in bedroom 1
	Multi-media point in living room
	Master telephone socket to lounge cupboard
	Gas central heating with wall mounted combi-boiler, programme selector and room thermostat(s)
•	Fitted external tap
•	External light fitted to front porch and wiring for external light to rear door
	Mains wired smoke detectors with battery back-up
	Battery powered Carbon Monoxide detector (wall mounted) to be provided for each floor
	Enclosed fenced rear garden, and garden gate (where applicable)
	Landscaped front gardens
	NHBC Buildmark choice cover
	First two years' customer service support from Bovis Homes

The specification shown is correct at the time of production. Sage Homes is continually reviewing and $updating \ the \ specification \ on \ all \ house \ \emph{/} \ apartment \ types \ and \ therefore \ reserves \ the \ right \ to \ change$ specification details. Photographs depict typical Sage Homes interiors and may include optional upgrades. For full details regarding the current specification and finishes, please speak to our sales consultant.

Produced by the Vistry Group Design Studio. DS0XXXXX / 02.24







Orchard Park

Kirdford

Specification

bovishomes.co.uk



Orchard Park

Kirdford

Use this guide to see what features are included in your new home. Your sales consultant will be happy to discuss the **Select** range of extras available.

2 bedroom	The Hedgero	The Brook	3 bedroom	The Royal	The Spring	The Seedling	The Spinney	4 bedroom	The Grove	The Paddock	The Evergree	The Summer
	•			•	•	•	•		•	•	•	
	•	•										
				•	•	•	•		•	•	•	
									•	•	•	•
	•	•		•	•	•	•			•	•	•
									•			
	•			•	•	•	•			•	•	
									•			
	•			•	•	•	•		•	•	•	
									•	•	•	
	•			•	•	•	•					
	•	•		•	•	•	•		•	•	•	•
	•			•	•	•	•		•	•	•	
				•	•	•	•		•	•	•	•
	•	•		•	•	•	•		•	•	•	•
	•			•	•	•	•		•	•	•	•
	•			•	•	•	•		•	•	•	
									•			_
								1				
	•	•		•	•	•	•		•	•	•	-
	•	•		•	•	•	•		•	•	•	
	2 bedroom											







3
6
Č.
ā
0
Ď
O .
I
01
۳
=
_

	(1)				
•		•	•	•	
•			•	•	
_		_	_		

•	•	٠	•
•	•	•	•
•	•	•	•
•	•		

General						
White painted walls and smooth white ceilings	-	•	•	•	•	•
Combined usb / double socket in kitchen and bedroom 1	-	•	•	•	•	•
Multi-media point in living room	-	•	•	•	•	•
Master telephone socket (plus to study where shown)		•	•	•	•	•
central heating with wall mounted combi-boiler, programme selector and room thermostat(s)	•	•	•	•	•	•
Gas central heating with wall mounted boiler and separate hot water cylinder, programme selector and room thermostat(s)						
Fitted external tap	-	•	•	•	•	•
External light fitted to front porch and wiring for external light to rear door	-	•	•	•	•	•
Mains wired smoke detectors with battery back-up	-	•	•	•	•	•
Battery powered Carbon Monoxide detector (wall mounted) to be provided for each floor	•	•	•	•	•	•
Power and lighting to 'on plot' garage (where applicable)	-	•	•	•	•	•
Enclosed fenced rear garden, and garden gate (where applicable)	-	•	•	•	•	•
Landscaped front gardens	-	•	•	•	•	•
NHBC Buildmark cover	-	•	•	•	•	•
First two years' customer service support from Bovis Homes	-	•	•	•	•	•

PVCu double glazing to windows

Double glazed PVCu French doors

(where applicable)

Internal doors to be Cottage style pre-primed with Brass polished

Paving outside French / bi-fold door and path to garage personnel door

Fitted as standard - included in the property

Subject to stage of construction

So much choice...

Part of the excitement of buying a new home is the thrill of being the first person to live in the property and having a brand new contemporary kitchen and modern bathroom. Our premium brand partners ensure that all of our fixtures and fittings comply with the latest Government building regulations and only branded appliances are installed in your new home.

Once you know what specification comes included, you'll have a choice from our specially selected tiles for your kitchen and bathrooms, as well as kitchen worktops and cupboard doors. You can then use the Bovis Homes Select brochure to add the finishing touches to your home to make it extra special for you!

From personalising your bathrooms with stunning ceramics, or adding smooth sliding wardrobes to your master bedroom, there are a wide range of additional options and upgrades available.

The availability of items is subject to the stage of build, and can vary by development and house type. Our sales consultants will be happy to provide guidance.







When you have finished with this leaflet please recycle it.

The specification shown in this leaflet is correct at the time of going to press. Bovis Homes is continually reviewing and updating the specification on all housetypes and therefore reserves the right to change specification details. Photographs depict a typical Bovis Homes interior and may include optional upgrades. For full details regarding current specification and finishes, for the plots you are interested in, please refer to our sales consultant.



