Thurston







Thurston

A taste of local life

bovishomes.co.uk







## Welcome to **Grange Park**

This exciting new development is in the vibrant Suffolk village of Thurston which offers excellent transport links and is just eight miles from the historic market down of Bury St Edmunds.

Just a few minutes' walk from Grange Park you'll find grocery shops, a post office, pharmacy, butchers, coffee shop, library, petrol station and two pubs. The pretty St Peter's Church is grade 2 listed and the two community centres host clubs and classes from Zumba and Pilates, to bridge and gardening.

The village also has its own rugby and football clubs and in nearby Bury, 8 miles away, there are leisure centres, cinemas, as well as the Arc Shopping Centre, Tesco and Asda superstores.

Grange Park is perfectly placed for commuters. Train passengers have just a 12-minute walk to Thurston Railway station. From there trains run regularly to Stowmarket, taking 15 minutes, Ipswich, taking about 30 mins and to

Cambridge in around 45 minutes. Buses also run frequently to Stowmarket and Bury.

Junction 46 of the A14 is less than two miles by car, linking the village to Stowmarket, 11 miles and Ipswich 32 miles. Head west for Bury St Edmunds, 8 miles, Cambridge 35 miles and on to the A11 and M11 for London. Thetford is only 12 miles via the A143 and A134.

The peaceful Thetford Forest Park with more than 40,000 acres of walks, trails and paths, is only 17miles away.

So if you're looking for a quality new home in this sought after location your search ends here!

## The perfect position

### Education for everyone

The village has two nurseries for pre-school age children and Thurston Church of England Primary Academy School for those aged up to 10. Thurston Community College provides secondary education and a sixth form for students aged from 11 to 18. In Bury St Edmunds St Benedict's

Catholic Upper School also caters for boys and girls aged between 11 and 18, while West Suffolk College offers a range of courses for all ages. There are two independent prep schools nearby, Moreton Hall and South Lee Schools.







**Thurston Community College** 0.6 mile | 12 mins walk





Cineworld Bury St Edmunds



6.6 miles | 13 mins drive



Convenience Store 0.4 miles | 7 mins walk









Grange Park



Thurston Primary School 1.4 miles | 5 mins drive










High Lodge, Thetford Forest 17.5 miles | 33 mins drive





Distances and timings are approximate and for reference only. Calculated using maps.google.co.uk







# A community to be proud of

We know that the area surrounding your new home is just as important as the features within your new property. As well as bringing a range of new homes to the area, we also make a commitment, these commitments are chosen based on the needs of our new community and we work with the local council to deliver them. We are proud to have invested over £2.1 million in local schemes to support the community surrounding your new home in Thurston.

Bovis Homes have invested more than £2.1 million towards community schemes ??

### These schemes include:

Libraries









Improved public





# Enhance and personalise your new home with upgrades and extras from our **Select** range

Customise your kitchen with stylish worktops and the latest modern appliances, and personalise your bathrooms with stunning ceramics. Using the **Select** range, there are various options allowing you to create your perfect property which is truly unique to you.

We offer a range of appliances for your kitchen with various brands to choose from. You can personalise every space in your home from kitchen electrics to bedroom additions where we have lots of choices available.

If you have a preference for flooring, you can select from our diverse range that includes luxurious carpets, stylish Karndean, ceramics and vinyl. Pick up a **Select** brochure from your sales consultant today to find an extensive list of items available. Such as:

- Quartz kitchen worktops
- Integrated fridge freezer
- · Integrated dishwasher
- Flooring
- Built-in Symphony wardrobes
- Upgraded tiling in main bathroom and en suite



## Purchase assistance schemes

Wherever you are in the home-buying market - a first-time buyer, looking to step up the property ladder or a downsizer - we have a variety of great purchase assistance schemes!

## **Smooth Move**

Are you an existing home owner? Our Smooth Move service is designed to help you sell your old property quickly so that you can make the move into a brand new Bovis Home. We'll deal with the estate agents on your behalf, and even pay the estate agents' fees when your house is sold!

## Home Exchange

Are you an existing home owner? Our Home Exchange scheme is the simple way to make sure you don't lose out on your brand new Bovis Home - and saves you time and money along the way. We'll buy your property at market value, therefore there are no last minute 'drop-outs', you avoid estate agents fees, and there are no price renegotiations late in the day!

## **Armed Forces**



Helping members of the Armed Forces to own a home with assistance from Bovis Homes, the government and the Ministry of Defence.

## A home designed with you in mind

We are constantly reviewing our houses and ensuring they are everything that our customers want in a home. We are proud to have developed and launched a new range of homes.

These homes have been created to embrace modern design and styling, whilst retaining classic architectural traditions. An integral part of the design process for our new range of homes was to ensure they have a real wow factor and eye-catching kerb appeal. From designing external elevations to create attractive street scenes through to maximising the flow and size of the rooms, the homes include a variety of features to capture the attention.

The size, positioning and number of windows in our new housing collection have created bright and airy homes, this mixed in with the higher ceilings gives your property a spacious feel.

The flow and layout of the new homes has been a key consideration to accommodate today's lifestyles, with a focus on future living. With the kitchen at the heart of the home, impressive family spaces have been included within them to create sociable living areas, while attention on master bedrooms and en suites has given the homes added desirability.

Many of the properties include popular bi-fold doors helping to bring the outside in and enhance the gardens as an extended living area.





## Firm foundations means peace of mind for you

When buying a new home, you want to be sure you can trust your builder. Choosing a Bovis Home gives you the peace of mind that comes from choosing a company that has been building some of the **best homes in the UK for more than a hundred years.** 

We pride ourselves on being one of the country's leading housebuilders and have established an enviable reputation for the quality of our build and design, specification and customer service.

Each Bovis Home is carefully planned both to meet your needs and to integrate into the existing location.

We will often use local materials and reflect regional features. Trees are retained wherever possible and new landscaping added, along with footpaths and cycleways in many cases to help create a wonderful place to live.

## Thurston, Suffolk IP31 3NT 01359 759003

#### From Thetford

- Take Nun's Bridge Road out of Thetford
- Continue for just under 1 mile
- Turn left onto A134
- Continue for 4 miles
- Turn left onto Green Lane
- Take the right turn for Great Livermere
- Continue for 7 miles
- From Barton Road turn right onto Grange Park

#### From Ipswich A14

- Take Norwich Road/Bury Road out of the city
- Continue for 2.8 miles
- Take the A14 slip road, Junction 53 for Bury
- Continue on the A14 for approx. 17 miles
- At junction 46 exit on Tostock Road
- Continue along Bury Road for approx. 1 mile
- Turn right into New Road
- At the roundabout, take the 1st exit into Barton Road
- After half a mile, turn left into Grange Park





When you have finished with this leaflet please recycle it.

Cover photograph of Bury St Edmund Cathedral and Abbey Gardens. Not view from the development. The streetscene has been produced for illustrative purposes only, please check the details of the homes you are interested in with the sales consultant.

Bovis Homes Limited, Eastern region

Eastwood House, Glebe Road, Chelmsford, Essex CM1 IRS. Telephone: 01245 343000





## Thurston



This plan has been produced for home identification purposes only and is not to scale. The development layout, landscaping and tenure of all dwellings may be subject to change throughout the course of the development. Finishes and materials may vary from those shown on the plan. Please check the details of your chosen plot and house type with the sales consultant. Development layout plan correct at time of production.



## The Birch

5 bedroom home

| Ground floor         | metres      | feet / inches    |
|----------------------|-------------|------------------|
| Kitchen              | 4.55 x 3.71 | 14' 11" x 12' 2" |
| Family / dining area | 5.42 x 3.51 | 17' 9" x 11' 6"  |
| Sitting room         | 4.30 x 3.61 | 14' 1" × 11' 10" |
| Study                | 3.41 x 3.00 | 11' 2" x 9' 10"  |

#### First floor

| Bedroom 1 | 3.62 x 3.51 | 11' 10" x 11' 6" |
|-----------|-------------|------------------|
| Bedroom 2 | 3.92 x 2.90 | 12' 9" x 9' 6"   |
| Bedroom 3 | 3.05 x 2.75 | 10' 0" x 9' 0"   |
| Bedroom 4 | 3.31 x 2.83 | 10' 10" x 9' 3"  |
| Bedroom 5 | 2.83 x 2.68 | 9' 3" x 8' 9"    |

#### The Birch | X518 (IF) 01 FB4070 |

This floorplan has been produced for illustrative purposes only. Room sizes shown are between arrow points as indicated on plan. The dimensions have tolerances of + or -50mm and should not be used other than for general guidance. If specific dimensions are required, enquiries should be made to the sales consultant.

\* Window omitted to plots 100 and 117 only. Please see sales consultant for further details.

| larder             | ldr   | oven                  | ovn  |
|--------------------|-------|-----------------------|------|
| hot water cylinder | cyl   | hob                   | h    |
| wardrobe           | w     | dishwasher            | dw   |
| cupboard           | cup'd | washing machine space | WS   |
| measuring points   | < ≻   | fridge freezer        | ffzr |
|                    |       |                       |      |

Please refer to the sales consultant for specific plot details as the illustrations shown are computer generated impressions of how the property may look so are indicative only. External details or finishes may vary on individual plots and homes may be built in either detached or attached styles depending on the development layout. Exact specifications, window styles and whether a property is left or right handed may differ from plot to plot.

The floorplans shown are not to scale. Measurements are based on the original drawings. Slight variations may occur during construction.

Produced by the Vistry Group Design Studio.

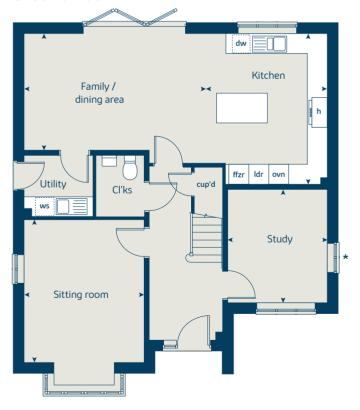
When you have finished with this leaflet please recycle it.

FB4070 GD57118 / 05.21



#### First floor









## The Elm



## The Elm 2 bedroom home

| Ground floor          | metres      | feet / inches   |
|-----------------------|-------------|-----------------|
| Kitchen / dining area | 3.66 x 2.46 | 12' 0" x 8' 1"  |
| Sitting room          | 4.63 x 3.81 | 15' 2" x 12' 6" |
| Bedroom 1             | 4.10 x 2.68 | 13' 6" x 8' 10" |
| Bedroom 2             | 3.84 x 2.21 | 12' 7" x 7' 3"  |

#### The Elm | Bungalow B FB4070 |

This floorplan has been produced for illustrative purposes only. Room sizes shown are between arrow points as indicated on plan. The dimensions have tolerances of + or -50mm and should not be used other than for general guidance. If specific dimensions are required, enquiries should be made to the sales consultant.

| ovn | oven                  | ffzs  | fridge freezer space |
|-----|-----------------------|-------|----------------------|
| h   | hob                   | w     | wardrobe             |
| ds  | dishwasher space      | cup'd | cupboard             |
| ws  | washing machine space | < ≻   | measuring points     |

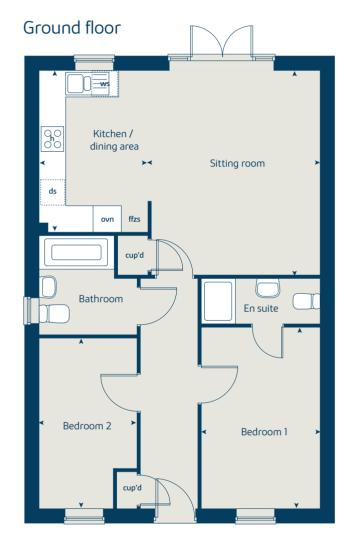
Please refer to the sales consultant for specific plot details as the illustrations shown are computer generated impressions of how the property may look so are indicative only. External details or finishes may vary on individual plots and homes may be built in either detached or attached styles depending on the development layout. Exact specifications, window styles and whether a property is left or right handed may differ from plot to plot.

The floorplans shown are not to scale. Measurements are based on the original drawings. Slight variations may occur during construction.

Produced by the Vistry Group Design Studio.

When you have finished with this leaflet please recycle it.

FB4070 GD57118 / 07.21







## The Aspen



## The Aspen

4 bedroom home

| Ground floor          | n    | netres | feet / inches    |
|-----------------------|------|--------|------------------|
| Kitchen / dining area | 7.77 | x 3.37 | 25' 6" x 11' 0"  |
| Sitting room          | 5.04 | x 3.39 | 16' 6" x 11' 1"  |
| Study                 | 2.01 | x 2.01 | 6' 7" x 6' 7"    |
| First floor           |      |        |                  |
| Bedroom 1             | 4.52 | x 4.09 | 14' 10" x 13' 5" |
| Bedroom 2             | 3.60 | x 3.11 | 11' 10" × 10' 2" |
| Bedroom 3             | 4.07 | x 2.45 | 13' 4" x 8' 0"   |
| Bedroom 4             | 3.61 | x 2.45 | 11' 10" x 8' 0"  |
| ovn c                 | ven  | ldr    | larder           |
| h                     | hob  | w      | wardrobe         |
| ds dishwasher sp      | ace  | cup'd  | cupboard         |
| ws washing machine sp | oace | < ≻    | measuring points |
| ffzr fridge free      | ezer |        |                  |

#### The Aspen | X414 (IF) FB4070 |

The floorplan has been produced for illustrative purposes only. Room sizes shown are between arrow points as indicated on plan. The dimensions have tolerances of + or -50mm and should not be used other than for general guidance. If specific dimensions are required, enquiries should be made to the sales consultant. The floor plans shown are not to scale. Measurements are based on the original drawings. Slight variations may occur during construction.

The illustrations shown are computer generated impressions of how the property may look and are indicative only. External details or finishes may vary on individual plots and homes may be built in either detached or attached styles depending on the development layout. Exact specifications, window styles and whether a property is left or right handed may differ from plot to plot. Please speak to our sales consultant for specific plot details.

\* Window omitted to plot 51 only.
Please see sales consultant for further details.

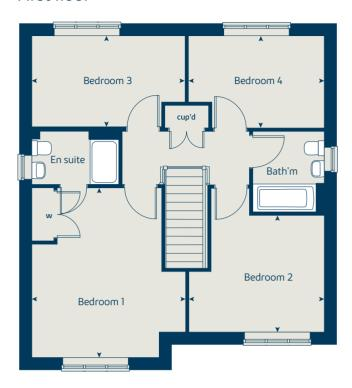
Produced by the Vistry Group Design Studio.

When you have finished with this leaflet please recycle it.

FB4070 DS08772 / 02.24



#### First floor







## The Juniper



## The Juniper

4 bedroom home

| Ground floor                   | metres      | feet / inches    |
|--------------------------------|-------------|------------------|
| Kitchen / dining / family area | 7.21 x 3.51 | 23' 7" x 11' 6"  |
| Sitting room                   | 4.55 x 3.05 | 14' 11" x 10' 0" |
| Study                          | 2.34 x 1.85 | 7' 8" x 6' 0"    |

#### First floor

| Bedroom 1 | 3.47 x 2.85 | 11' 5" x 9' 4" |
|-----------|-------------|----------------|
| Bedroom 2 | 3.65 x 2.84 | 12' 0" x 9' 3" |
| Bedroom 3 | 3.60 x 2.38 | 11' 9" x 7' 9" |
| Bedroom 4 | 3.51 x 2.38 | 11' 6" x 7' 9" |

#### The Juniper | X412 01 FB4070 |

This floorplan has been produced for illustrative purposes only. Room sizes shown are between arrow points as indicated on plan. The dimensions have tolerances of + or -50mm and should not be used other than for general guidance. If specific dimensions are required, enquiries should be made to the sales consultant.

\* Window omitted to plot 94 only. Please see sales consultant for further details.

| fridge freezer   | ffzr  | oven                  | ovn |
|------------------|-------|-----------------------|-----|
| wardrobe         | w     | hob                   | h   |
| cupboard         | cup'd | dishwasher space      | ds  |
| measuring points | < ≻   | washing machine space | WS  |
|                  |       | larder                | ldr |

Please refer to the sales consultant for specific plot details as the illustrations shown are computer generated impressions of how the property may look so are indicative only. External details or finishes may vary on individual plots and homes may be built in either detached or attached styles depending on the development layout. Exact specifications, window styles and whether a property is left or right handed may differ from plot to plot.

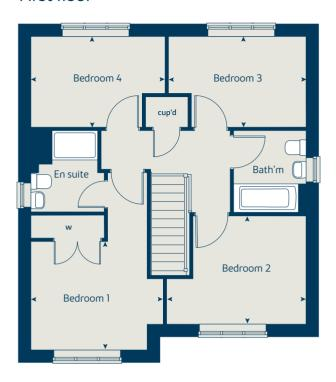
The floorplans shown are not to scale. Measurements are based on the original drawings. Slight variations may occur during construction.

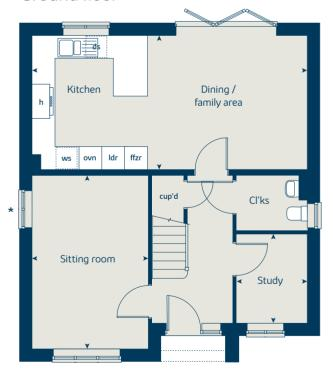
Produced by the Vistry Group Design Studio.

When you have finished with this leaflet please recycle it.

FB4070 GD57118 / 07.21

#### First floor









## The Alder



## The Alder

4 bedroom home

| Ground floor<br>Kitchen |        | metres<br>3 x 3.24 | feet / inches<br>11' 3" x 10' 6" |
|-------------------------|--------|--------------------|----------------------------------|
| Dining / family area    | 5.3!   | 5 x 3.24           | 17' 6" x 10' 6"                  |
| Sitting room            | 4.29   | 9 x 3.38           | 14' 1" x 11' 1"                  |
| First floor             |        |                    |                                  |
| Bedroom 1               | 2 00   | 3 x 3.38           | 12' 8" × 11' 1"                  |
|                         |        |                    |                                  |
| Bedroom 2               | 4.34   | 4 x 3.03           | 14' 3" x 9' 11"                  |
| Bedroom 3               | 3.79   | 9 x 3.03           | 12' 5" x 9' 11"                  |
| Bedroom 4               | 3.3    | 5 x 3.13           | 10' 11" x 10' 3"                 |
| ovn                     | oven   | cyl                | hot water cylinder               |
| h                       | hob    | ldr                | larder                           |
| ds dishwasher           | space  | w                  | wardrobe                         |
| ws washing machine      | space  | cup'd              | cupboard                         |
| ffzr fridge f           | reezer | < >                | measuring points                 |

#### The Alder | X415 01 FB4070 |

The floorplan has been produced for illustrative purposes only. Room sizes shown are between arrow points as indicated on plan. The dimensions have tolerances of + or -50mm and should not be used other than for general guidance. If specific dimensions are required, enquiries should be made to the sales consultant. The floor plans shown are not to scale. Measurements are based on the original drawings. Slight variations may occur during construction.

The illustrations shown are computer generated impressions of how the property may look and are indicative only. External details or finishes may vary on individual plots and homes may be built in either detached or attached styles depending on the development layout. Exact specifications, window styles and whether a property is left or right handed may differ from plot to plot. Please speak to our sales consultant for specific plot details.

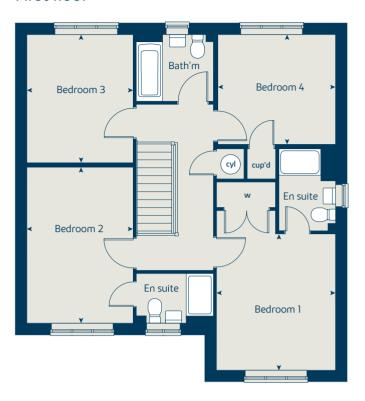
Produced by the Vistry Group Design Studio.

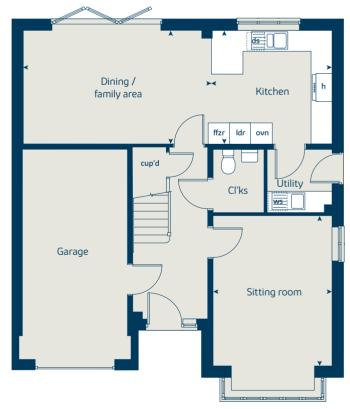
When you have finished with this leaflet please recycle it.

FB4070 DS08772 / 02.24



#### First floor







## The Birch



## The Birch 5 bedroom home

| Ground floor         | metres      | feet / inches    |
|----------------------|-------------|------------------|
| Kitchen              | 4.55 x 3.71 | 14' 11" x 12' 2" |
| Family / dining area | 5.42 x 3.51 | 17' 9" x 11' 6"  |
| Sitting room         | 4.30 x 3.61 | 14' 1" x 11' 10" |
| Study                | 3.41 x 3.00 | 11' 2" x 9' 10"  |

#### First floor

| Bedroom 1 | 3.62 x 3.51 | 11' 10" x 11' 6" |
|-----------|-------------|------------------|
| Bedroom 2 | 3.92 x 2.90 | 12' 9" x 9' 6"   |
| Bedroom 3 | 3.05 x 2.75 | 10' 0" x 9' 0"   |
| Bedroom 4 | 3.31 x 2.83 | 10' 10" x 9' 3"  |
| Bedroom 5 | 2.83 x 2.68 | 9' 3" x 8' 9"    |

#### The Birch | X518 (IF) 01 FB4070 |

This floorplan has been produced for illustrative purposes only. Room sizes shown are between arrow points as indicated on plan. The dimensions have tolerances of + or -50mm and should not be used other than for general guidance. If specific dimensions are required, enquiries should be made to the sales consultant.

\* Window omitted to plots 100 and 117 only. Please see sales consultant for further details.

| larder             | ldr   | oven                  | ovn  |
|--------------------|-------|-----------------------|------|
| hot water cylinder | cyl   | hob                   | h    |
| wardrobe           | w     | dishwasher            | dw   |
| cupboard           | cup'd | washing machine space | WS   |
| measuring points   | < ≻   | fridge freezer        | ffzr |
|                    |       |                       |      |

Please refer to the sales consultant for specific plot details as the illustrations shown are computer generated impressions of how the property may look so are indicative only. External details or finishes may vary on individual plots and homes may be built in either detached or attached styles depending on the development layout. Exact specifications, window styles and whether a property is left or right handed may differ from plot to plot.

The floorplans shown are not to scale. Measurements are based on the original drawings. Slight variations may occur during construction.

Produced by the Vistry Group Design Studio.

When you have finished with this leaflet please recycle it.

FB4070 GD57118 / 07.21



#### First floor





## So much choice...

Part of the excitement of buying a new home is the thrill of being the first person to live in the property and having a brand new contemporary kitchen and modern bathroom. Our premium brand partners ensure that all of our fixtures and fittings comply with the latest Government building regulations and only branded appliances are installed in your new home.

Once you know what specification comes included, you'll have a choice from our specially selected tiles for your kitchen and bathrooms, as well as kitchen worktops and cupboard doors. You can then use the Bovis Homes **Select** brochure to add the finishing touches to your home to make it extra special for you!

From personalising your bathrooms with stunning ceramics, or adding smooth sliding wardrobes to your master bedroom, there are a wide range of additional options and upgrades available.

The availability of items is subject to the stage of build, and can vary by development and house type. Our sales consultants will be happy to provide guidance.









## Grange Park

Thurston

The specification shown in this leaflet is correct at the time of going to press. Bovis Homes is continually reviewing and updating the specification on all housetypes and therefore reserves the right to change specification details. Photographs depict a typical Bovis Homes interior and may include optional upgrades. For full details regarding current specification and finishes, for the plots you are interested in, please refer to our sales consultant.

Produced by the Vistry Group Design Studio.

When you have finished with this leaflet please recycle it.

FB4070 DS11926 / 10.24



Specification

bovishomes.co.uk



## Thurston

Use this guide to see what features are included in your new home. Your sales consultant will be happy to discuss the **Select** range of extras available.

| z Dedi Ooliii | The Hornbeam | The Elm | 3 bedroom | The Hazel | The Cypress | 4 bedroom | The Blackthorn | The Juniper | The Aspen | The Alder | 5 bedroom | i |
|---------------|--------------|---------|-----------|-----------|-------------|-----------|----------------|-------------|-----------|-----------|-----------|---|
|---------------|--------------|---------|-----------|-----------|-------------|-----------|----------------|-------------|-----------|-----------|-----------|---|

| Kitchen  |   |   |   |   |   |
|--|---|---|---|---|---|
| Choice of Standard fitted kitchen (doors and worktops)*  | • | • | • | • |   |
| Choice of Premium fitted kitchen (doors and worktops)*   |   |   |   |   | • |
| Stainless steel sink and drainer (single and a half bowl) with chrome mixer tap  | • | • | • | • | • |
| Stainless steel sink and drainer (single bowl) with chrome mixer tap in utility  |   |   |   | • | • |
| Indesit gas hob (60cm) with built-in single high level oven with glass splashback and curved glass chimney hood  |   |   |   |   |   |
| Hotpoint gas hob (60cm) with built-in single underoven, with stainless steel splashback and curved glass chimney hood  |   |   |   |   |   |
| Hotpoint gas hob (75 cm) with built-in double high level oven, with glass splashback and curved glass chimney hood   | • | • | • | • |   |
| Bosch gash hob (75cm) with built-in double oven at high level, with glass splashback and stainless steel pyramid chimney hood                                |   |   |   |   | • |
| Pendant light fitting  | • | • | • | • | - |
| Pre-wired for under-unit lighting option   | • | • | • | • |   |
| LED under-unit flexible strip lighting   |   |   |   |   | • |
| Fridge / freezer space   |   |   |   |   |   |
| Integrated (Indesit) 50 / 50 fridge-freezer  | • | - | • | • | • |
| Space for integrated dishwasher with plumbing and electrics (with removable base unit)   | • | - | • | • |   |
| Integrated (Indesit) dishwasher  |   |   |   |   | • |
| Space for washing machine with plumbing and electrics in utility   |   |   | • | • | • |
| Space for washing machine with plumbing and electrics in kitchen   | • | - |   |   |   |
| Bathrooms and en suite(s)  |   | · |   |   |   |
| Ideal Standard contemporary white Concept Air sanitary ware  | • | • |   | • | • |
| Ideal Standard close coupled WC to cloakroom   | • | • |   | • |   |
| Ideal Standard low profile shower tray with glass enclosure to bedroom 1   | • | • |   |   | • |
| Handheld hair wash attachment  | • | • | • | • | • |
| Walk in shower in en suite to selected bedrooms  |   |   |   | • |   |
| Choice of Standard range Porcelanosa wall tiling (splashback, 450mm over bath, and full-height to shower cubicle)*   | • | • |   | • |   |
| Choice of Standard range Porcelanosa wall tiling (half-height to walls with fitted sanitary ware, half-height over bath, and full-height to shower cubicle)* |   |   |   |   | • |
| Chrome bezel LED bulkhead to bathroom and en suite(s)  | • | • | • | • | • |
| Chrome towel warmer in bathroom and en suite(s)  | • | • | • | • | • |
| Water waste heat recovery system (where applicable)  |   | • |   | • | • |
| Bedrooms   |   |   |   |   |   |
| Built-in wardrobes to bedroom 1 (with shelf and rail)**  | • | • | • | • | • |







|   | 2 bedroom | The Hornbeam | The Elm | 3 bedroom | The Hazel | The Cypress | 4 bedroom | The Blackthorn | The Juniper | The Aspen | The Alder | 5 bedroom | The Birch |
|---|-----------|--------------|---------|-----------|-----------|-------------|-----------|----------------|-------------|-----------|-----------|-----------|-----------|
| Doors and Windows   |           |              |         |           |           |             |           |                |             |           |           |           |           |
| Front door with multi-point security locking system and security chain  |           | •            | •       |           | •         | •           |           | •              | •           | •         | •         |           | •         |
| Chrome plated door numbers  |           | •            | •       |           | •         | •           |           | •              | •           | •         | •         |           | •         |
| PVCu double glazing to windows  |           | •            | •       |           | •         | •           |           | •              | •           | •         | •         |           | •         |
| Double glazed PVCu French doors   |           | •            | •       |           | •         | •           |           | •              |             |           |           |           |           |
| Powder coated aluminium double glazed bi-fold doors   |           |              |         |           |           |             |           |                | •           | •         | •         |           | •         |
| Internal cottage style pre-primed doors with brass satin finish handles   |           | •            | •       |           | •         | •           |           | •              | •           | •         | •         |           | •         |
| Paving outside French / bi-fold door and path to garage personnel door (where applicable)                               |           | •            | •       |           | •         | •           |           | •              | •           | •         | •         |           | •         |
| General   |           |              |         |           |           |             |           |                |             |           |           |           |           |
| PV solar panels †   |           |              |         |           |           |             |           |                | •           |           | •         | l         | •         |
| White painted walls and smooth white ceilings   |           | •            |         |           |           | •           |           | •              | •           | •         | •         |           | •         |
| Combined usb / double sockets in kitchen and bedroom 1  |           |              |         |           |           | •           |           | •              | •           | •         | •         |           | •         |
| Multi-media point in living room  |           | •            | •       |           | •         | •           |           | •              | •           | •         | •         |           | •         |
| TV point to bedroom 1 and family room (where applicable)  |           | •            |         |           |           | •           |           | •              | •           | •         | •         |           | •         |
| Master telephone socket (plus to study where shown)   |           | •            |         |           | •         | •           |           | •              | •           | •         | •         |           | •         |
| Gas central heating with wall mounted combi-boiler, programme selector and room thermostat(s)                           |           | •            |         |           |           | •           |           | •              | •           | •         |           |           |           |
| Gas central heating with wall mounted boiler and separate hot water cylinder, programme selector and room thermostat(s) |           |              |         |           |           |             |           |                |             |           | •         |           | •         |
| Thermostatic valves to all radiators (with the exception of rooms with separate thermostat control)                     |           | •            |         |           | •         | •           |           | •              | •           | •         | -         |           | •         |
| Fitted external tap   |           | •            | •       |           | •         | •           |           | •              | •           | •         | •         |           | •         |
| External light fitted to front porch and wiring for external light to rear door   |           | •            |         |           |           | •           |           | •              | •           | •         | •         |           | •         |
| Mains wired smoke detectors with battery back-up  |           | •            |         |           |           | •           |           |                | •           | •         | •         |           | •         |
| Battery powered Carbon Monoxide detector (wall mounted) to be provided for each floor                                   |           |              |         |           |           | •           |           | •              | •           | •         | •         |           | •         |
| Power and lighting to 'on plot' garage (where applicable)   |           | •            | •       |           | •         | •           |           | •              | •           | •         | •         |           | •         |
| Enclosed fenced rear garden, and garden gate (where applicable)   |           | -            | •       |           |           | •           |           | •              | •           | •         | -         |           | •         |
| Landscaped front gardens  |           | •            | •       |           | •         | •           |           | •              | •           | •         | •         |           | •         |
| NHBC Buildmark cover  |           | •            |         |           | •         | •           |           | •              | •           | •         | •         |           | •         |
| First two years' customer service support from Bovis Homes  |           | -            | •       |           | •         | •           |           | •              | •           | •         | •         | ı         | •         |

<sup>■</sup> Fitted as standard – included in the property

<sup>\*</sup> Subject to stage of construction

<sup>\*\*</sup> Built-in wardrobes omitted to plots 116-122. Please see a sales consultant for further details.

<sup>†</sup> PV solar panels applicable to plots 116-122. Please see a sales consultant for further details.